


715 Ramsey Street 1-800-682-BOAT (2628)



The Absolute Best Choice For Jon Boats and Boat Accessories

Fayetteville, NC (910) 483-6804



www.akmccallum.com

Why buy an aluminum boat?

- 1. Aluminum boats are affordable. You get more bang for your buck with an aluminum boat.
- 2. Aluminum boats, because of their lighter weight, are easier to handle by one perso n.
- 3. Aluminum boats require smaller, lighter and therefore less expensive engines.
- Aluminum boats are easier to tow behind today's smaller cars. (A Lowe 16' Big Jon [275 lbs.], 25 H.P. Yamaha [181 lbs.], trailer [290 lbs.] and 100 lbs. of gear only weighs 846 lbs. Even the smallest of cars will usually tow at least 1000 lbs.
- 5. Aluminum boats are virtually maintenance free.
- Aluminum boats are made in many different sizes and shapes to fit almost any need. Larger jon boats are especially versatile.
- 7. Aluminum boats can be used in salt or fresh water.
- Aluminum boats are worry free. (Say you scratch your boat. If it was fiberglass, most people would go into mourning; with an aluminum boat, most people say "big deal" and keep riding.)
- 9. Aluminum boats hold their resale value better than most other boats. 10. Aluminum boats are fun. How do you beat a day on the water with your family or friends in an affordable jon boat?

Why buy a boat at A.K. McCallum Co.?

- 1. At press time we have 226 boats in stock.
- 2. We have been in business since 1945 and all of our sales and service employees average 19 years of experience.
- 3. We have knowledgeable full-time factory trained service technicians.
- 4. We have experienced, helpful sales people and we operate without any high pressure sales gimmicks.
- 5. We buy in super large quantities and pass these volume savings along to you.
- 6. We stock one of the largest selections of marine accessories in the state.
- 7. We own and use ion boats.
- 8. We are serious about aluminum jon boats. We don't sell them as a sideline or an afterthought.
- 9. We treat our customers like family and in an open businesslike manner.
- 10. We want your business and will strive to earn it.
- 11. We can offer you great prices and tremendous selection. We make it possible to pick up everything you will need for your jon boat in one trip here. You will not have to hunt all over the country for a boat or specialty item that no one else will have. We are serious about the jon boat business. If your are interested in a jon boat, we are sure it will be worth your time to check us out!

Often Asked Questions and Answers

Q. Why is it so hard to find a used jon boat?

A. Simply, people that buy them like them and they don't want to get rid of them. People are more inclined to hold on to a jon boat since they don't have to worry about any maintenance on it.

Q. Do you sell used jon boats?

A. Yes, we do get a few trade-ins. (Other good places to look are the newspaper, craigslist or trader-type publications.) We have found, though, that often times a used jon boat (after adding seats, carpet, electric motors, etc.) is more expensive than a comparable new jon boat

Q. Which is the best brand of aluminum boat?

A. You really have to compare exact specifications and design from the exact size boat you want. All companies make different gauge and size models. A company may make one size boat real well and not have a real good design on a different size, for example. Our buyers go to shows across the country each year, They are constantly searching to find top-notch products at reasonable prices. Our six manufacturers are all at the top of the aluminum boat industry and we sell their best boats.

Q. What does gauge metal mean?

A. The gauge is simply the thickness of the metal, measured in thousandths of an inch. Hence the higher the gauge, the thicker the metal.

Q. What is the difference between a riveted and welded boat?

A. A riveted boat's ribs and braces are held in place with marine rivets, while a welded boat's ribs and braces are spot-welded in place. Generally, only larger boats are available in allwelded construction and they are a little more expensive than riveted boats.

Q. What is the difference between a flat bottom jon boat and a modified V?

A. A modified V boat has a slight angle at the front to help chop its way through the water. A pure flat bottom boat is flat at the front and will bounce on top of the water. A modified V front will give you a better ride in rougher water. In calmer water both boats will perform the same. Modified V hull boats generally cost about 10% more.

$\mathbf{Q}.$ What determines whether a boat needs a short or long shaft motor?

A. The height of the transom is the only factor that matters. A boat with a 15" or 16" transom needs a short shaft motor. A boat with a 20" or 21" transom needs a long shaft motor.

Q. How big of a boat do I need to move around in?

A. In general terms, most people need a boat with a 36" bottom to comfortably walk around in. The length of the boat will make very little difference in terms of stability, A boat with a 48" bottom is exceptionally stable. Several people can move around in a boat of this size.

Q. Do you sell boat packages?

A. Y es and no. (That's a real good answer, isn't it?) Most boat dealers now will not break up boat, motor, and trailer packages and sell you what you need. With the exception of a few products, we will sell you just a boat, motor, or trailer. We also assemble some of our own packages to help you decide which works best for you, and we offer special motor pricing if you buy the complete package from us. A few of our boat lines can only be purchased and sold as packages and we designate these in our cataloa.

Q. Are these prices negotiable?

A. No. We make every effort to have the lowest prices on jon boats and related equipment as anyone anywhere. Our volume buying power allows us to do this. We are proud of our low prices. How many dealers do you know that publish their prices in a catalog? (A lot of dealers don't even give out prices on the phone!) We will be glad to spend all the time you want to find the best equipment for your needs, but we will not argue over prices with you.

Q. How soon can I use a boat after I buy it?

A. Immediately! Upon purchase, the dealer's bill of sale will serve as a 60 day temporary boat registration. We can also handle the trailer license and title for the appropriate fees. We can also handle the boat registration and title as shown on page 51.

Q. What are your store hours?

A. Monday-Friday: 8:00 A.M.-5:00 P.M. and Saturday: 8:00 A.M.- 1:00 P.M. We are closed on Sundays.

Q. Can you stay after hours?

A. No, we have planned activities we're committed to during the week and weekends. Please allow necessary time for travel and business to be completed during regular business hours. (Check map directions)

Q. How do I find your store?

A. See page 51 for maps and easy directions.

Q. What are your methods of payment?

A. We take personal checks (pending verification, with proper identification), Mastercard, Visa, and yes, we gladly accept cold cash.

Credit Card Customer Important Notice!.

Please check in advance with your credit/debit card lender to be assured you can access the funds necessary for the amount of purchase you desire. Most companies hide a safety limit so you can only charge a limited amount in one day in case your card is stolen, therefore your card will be declined.

Q. Do you ship accessories?

A. Yes, we will be glad to ship any accessory via UPS.

Q. Do you ever have any closeouts or damaged boats for sale?

A. Yes, we constantly review our line-up of boats and have manufacturer's discontinued boats available at added savings. Occasionally we have clearance, dented, and faded boats also available with savings. A separate listing is enclosed as our selection changes frequently. Check our website for updated list.

Q. Do you sell tunnel boats and why do you use a tunnel?

A. Yes, we offer a few models. A tunnel is used to allow a boat to run generally in 3-5" of shallower water depth. There are some performance problems and should be used in only extreme cases like rocky rivers or shallow sounds.

Q. Do you sell jet motors and why do you use a jet?

A. Yes, we offer a few models. Jets are used to achieve the shallowest running boat & engine combination. Manufacturers recommend not using a jet on a tunnel boat. Occasionally, a jack plate or riser is required to get proper installation height. Jet motors use more fuel, are more sluggish in turns, and suffer a 25-30% drop in power.

Contents

Questions and Answers2	Most Popular Console Steering Packages
Rigging Charge Schedule	AK's Top Choice Packages20, 21
Ordering, Shipping, and Payment Information	Xpress Boats
Store Pictures5	Sea Ark Boats36
Jon Boat Specifications and Price List	Creek Boats
Yamaha Power Up-Grade Chart8	Electric Trolling Motors
Load Rite Galvanized Jon Boat Trailers9	Batteries
Load Rite Aluminum Jon Boat Trailers10	Steering Systems, Storage Boxes
Road King Pontoon Trailers11	Side and Center Consoles
Yamaha Outboards12	Trolling Motor and Seat Mounts
Tohatsu Outboards	Jon Boat Seats41
Alumacraft Boats14, 16, 18, 20, 21	Trailer Accessories
Lowe Jon Boats/Roughneck Jon Boats15, 17, 18, 21	Marine Accessories
Alweld Boats	Boat Covers and Bimini Tops
	Product Profiles50
Most Popular Tiller Steering Packages	Getting to A.K. McCallum51

Rigging Charge Schedule

	999	90 000000	
Tank test and familiarize customer with outboard	no charge	Install Bimini Top	\$50.00 and up
Install tiller handle outboard (25 HP or larger)	\$75.00	Mount seats	\$10.00 and up
Install remote control outboard (9.8-30 HP)\$15	50.00 and up	Install 7" x 7" Stainless base plate	\$20.00 and up
Install remote control outboard (40-150 HP)\$25	50.00 and up	Install Slider Rail assembly	\$20.00 and up
De-Rig old engine for new installation	\$50.00	Install bilge pump	\$75.00 and up
Riser kit for jet outboard\$10	00.00 and up	Install speedometer	\$75.00 and up
Install side console & steering system\$10	00.00 and up	Install tachometer	\$75.00 and up
Install center console & steering system	50.00 and up	Install Racor fuel filter water separator	\$50.00 and up
Install stick-steering kit\$12	25.00 and up	Install fire extinguisher	\$5.00
Install Foot Control electric motor	75.00 and up	Install Trailer Bunk Slicks	\$40.00 and up
Install Running Lights\$12		Install trailer guide rollers	
Install Depth Finder\$10	00.00 and up	Install trailer guide rollers and raise lights	\$75.00
Install VHF Radio & Antenna\$10	00.00 and up	Install and grease bearing buddy	
Install Stereo/CD Player & Speakers\$10	00.00 and up	Install Driftmaster rod holders & mount	

(Prices include mounting hardware but not the accessory itself)

(And Up) after prices reflect labor rates to be determined based on the particular boat, the length of time, and range of difficulty involved.



A.K. McCallum Co.

715 Ramsey St. Fayetteville, NC 28301

8:00 am to 5:00 p.m. Monday thru Friday

8:00 am to 1:00 pm Saturday

Call Toll Free 1-800-682-2628

www.akmccallum.com

ORDERING, SHIPPING AND PAYMENT INFORMATION

ORDER TOLL FREE 1-800-682-2628 ALSO ORDER BY FAX 1-910-483-8656

METHOD OF PAYMENT:



Important Notice! Please check in advance with your credit/debit card lender to be assured you can access the funds necessary for the amount of purchase you desire. Most companies hide a safety limit so you can only charge a limited amount in one day in case your card is stolen, therefore your card will be declined.

Credit Card purchases are limited to a maximum of \$10,000.00 (Ten Thousand Dollars).

PERSONAL CHECK (pending verification with proper identification)
CASH

MONEY ORDER

Shipping by UPS (United Parcel Service)

Call for Shipping Quotes



Factory Trained Technicians

For over 71 years, A.K. McCallum Co. Has provided service after the sale of the outboard motors we offer. We rely on quality vendors distributors and supply factory made and custom built parts to accessorize your boat. A.K. McCallum Co. is proud to sell and service Yamaha and Tohatsu outboard motors.





"IMPORTANT BOATING CUSTOMER NOTIFICATION"

Due to the volatility of today's global market leading to daily price changes, company buy-outs in the marine industry, and numerous factors....it has become nearly impossible to publish this catalog and maintain the same pricing for the entire year.

In the past, we have experienced misprints and incorrect pricing information which often is out of our control. Please use this catalog as a guide only to assist you in gathering information for your purchase and please refer to our web-site for all up to date pricing, special offers, or changes, or call our toll free number 1-800-682-2628.

www.akmccallum.com

VISIT **A.K. MCCALLUM CO.** AND SEE ONE OF NORTH CAROLINA'S LARGEST SELECTION OF MARINE SUPPLIES AND FRESH & SALTWATER FISHING TACKLE ...



FOR YOUR BOATING AND MARINE NEEDS...AND



FOR YOUR FRESH & SALTWATER FISHING NEEDS.



AREA'S LARGEST SELECTION OF ZOOM PLASTICS ...



AREA'S LARGEST SELECTION OF SALTWATER TACKLE

VISIT **A.K. MCCALLUM CO.** HAS YOUR BOATING AND MARINE NEEDS IN STOCK ... VISIT US SOON AND SEE ...



TAKEN ON FEB. 24^{TH} SOME OF OUR ALWELD MARSH BOATS IN STOCK



ELECTRIC TROLLING MOTORS BY MINN KOTA, BATTERIES, CHARGERS AND WALLS OF MARINE ACCESSORIES ...



OIL AND LUBRICANTS TO SERVICE YOUR OUTBOARD MOTORS



AREA'S LARGEST SELECTION OF TRAILER SUPPLIES!

Jon Boat Specifications and Price List

	1															1
Stock		AA 11		,	Bottom		Side	Transom	Seats	Max	Flat or	Pers	Boat		Live	AK's
no.	Make	Model	Length	Beam	Width	Gauge	Ht	Ht	(Incl. Deck)		Mod V	Сар	Wt	Capacity	Well	Discount Price
	Lowe	10' Little Jon	10′	48"	32"	.050	16"	15"	3	3	Flat	2	80	275	No	\$699.00
2	Alumacraft	1036	10'	55"	36"	.053	19"	15"	3	3	Flat	2	105	365	No	\$749.00
3	Lowe	1040	10′	56"	40"	.043	16"	15"	3	5	Flat	2	87	419	No	\$799.00
4	Lowe	12' Little Jon	12'	48"	32"	.050	16"	15"	3	3	Flat	2	90	389	No	\$799.00
5	Alumacraft	1236	12′	55"	36"	.053	19"	15"	3	10	Flat	3	125	540	No	\$799.00
6	Lowe	1236	12'	56"	36"	.050	17"	15"	3	10	Flat	3	140	527	No	\$949.00
7	Alumacraft .	1236 LW	12'	55"	36"	.053	19"	15"	3	10	Flat	3	130	540	Yes	\$999.00
8	Lowe	1240	12'	56"	40"	.043	16"	15"	3	10	Flat	2	107	535	No	\$1,049.00
9	Alweld	1242 DS	12'	61"	42"	.80AW	19"	15"	3	15	Flat	2	220	550	No	\$1,699.00
10	Alweld	1248 LA	12'	68"	48"	.100AW	20"	15"	2	20	Flat	3	280	615	No	\$2,299.00
11	Alumacraft	1436 Lt. Wt.	14'	55"	36"	.053	19"	15"	3	15	Flat	3	135	600	No	\$849.00
12	Alumacraft	1436 Lt. Wt. LW	14'	55"	36"	.053	19"	15"	3	15	Flat	3	135	600	Yes	\$1,049.00
13	Alumacraft	1436 DS	14'	55"	36"	.058	19"	15"	3	15	Flat	3	180	620	No	\$1,249.00
14	Alumacraft	1436 LW	14' 14'	55" 57"	36" 36"	.058	19" 17"	15" 15"	3	15	Flat	3	180	620	Yes	\$1,299.00
15 16	Lowe Alweld	1436 LW	14'	55"	36"	.064	18"	15"	2	20	Flat Flat	3	185	675	Yes	\$1,499.00
17	Lowe	1436 SS	14'	59"	40"	.80AW	19"	15"	3	20	Mod V	3	200	615 780	No	\$2,499.00 \$1,799.00
18	Alumacraft	14' Rover Jon MV	14'	62"	42"	.064	20"	15"	3	25	Flat	3	205	755	Yes	\$1,699.00
19	Alumacraft	1442 15" 1442 20"	14'	62"	42"	.063	20"	20"	3	25	Flat	3	190 190	755	No	\$1,699.00
20	Alumacraft	1442 NCS	14'	62"	42"	.063	20"	15"	2	25	Flat	3	230	755	No No	\$1,749.00
21	Alumacraft	1442 IW	14'	62"	42"	.063	20"	15"	3	25	Flat	3	210	755	No	\$1,749.00
22	Alweld	1442 DS	14'	61"	42"	.80AW	19"	15"/20"	3	25	Flat	3	250	615	No	\$2,049.00
23	Alweld	1442 LA	14'	61"	42"	.80AW	19"	15"	2	25	Flat	3	250	615	No	\$2,049.00
24	Alweld	1442 VV LA	14'	61"	42"	.80AW	19"	16"	2	30	Mod V	3	235	710	No	\$2,499.00
25	Alweld	1444 SS	14'	64"	44'	.80AW	19"	15"	2	25	Flat	3	260	615	No	\$2,799.00
26	Alumacraft	1448 15" DS	14'	70"	48"	.070	21"	15"	3	25	Flat	4	260	885	No	\$2,099.00
27	Alumacraft	1448 20" DS	14'	70"	48"	.070	21"	20"	3	25	Flat	4	260	885	No	\$2,099.00
28	Alumacraft	1448 NCS 15"	14'	70"	48"	.070	21"	15"	3	25	Flat	4	260	885	No	\$2,099.00
29	Alumacraft	1448 NCS 20"	14'	70"	48"	.070	21"	20"	3	25	Flat	4	260	885	No	\$2,099.00
30	Alumacraft	MV1448 NCS 15"	14'	70"	48"	.070	21"	20"	3	25	Mod V	4	285	885	No	\$2,199.00
31	Alumacraft	MV1448 NCS 20"	14'	70"	48"	.070	21"	20"	3	25	Mod V	4	285	885	No	\$2,199.00
32	Lowe	14' Big Jon 15"	14'	70"	48"	.072	21"	15"	3	25	Flat	4	260	825	Yes	\$2,299.00
33	Lowe	14' Big Jon 20"	14'	70"	48"	.072	21"	20"	3	25	Flat	4	260	825	Yes	\$2,299.00
34	Lowe	14' Big Jon MV 15"	14'	70"	48"	.072	21"	15"	3	25	Mod V	4	260	825	Yes	\$2,399.00
35	Lowe	14' Big Jon MV 20"	14'	70"	48"	.072	21"	20"	3	25	Mod V	4	260	825	Yes	\$2,399.00
36	Alweld	1448 DS 15"	14'	68"	48"	.100AW	20"	15"	3	25	Flat	3	330	615	No	\$2,499.00
37	Alweld	1448 DS 20"	14'	68"	48"	.100AW	20"	20"	3	25	Flat	3	330	615	No	\$2,499.00
38	Alweld	1448 LA 15"	14'	68"	48"	.100AW	20"	15"	2	25	Flat	3	330	615	No	\$2,749.00
39	Alweld	1448 LA 20"	14'	68"	48"	.100AW	20"	20"	2	25	Flat	3	330	615	No	\$2,749.00
40	Alweld	1448 VVLA 16"	14'	68"	48"	.100AW	20"	16"	2	40	Mod V	3	310	710	No	\$2,999.00
41	Alweld	1448 VVLA 21"	14'	68"	48"	.100AW	20"	21"	2	40	Mod V	3	310	710	No	\$2,999.00
42	Alumacraft	1542 Flat 15"	15'	62"	42"	.063	20"	15"	3	25	Flat	3	210	775	No	\$1,799.00
43	Alumacraft	1542 Flat 20"	15'	62"	42"	.063	20"	20"	3	25	Flat	3	210	775	No	\$1,799.00
44	Alumacraft	1542 LW	15'	62"	42"	.063	20"	15"	3	25	Flat	3	210	775	Yes	\$1,999.00
45	Alweld	1548 DS	15′	68"	48"	.100AW	20"	20"	3	25	Flat	3	340	710	No	\$2,699.00
46	Alweld	1548 LA	15′	68"	48"	.100AW	20"	20"	2	25	Flat	3	340	710	No	\$2,849.00
47	Alweld	1548 SS	15′	68"	48"	.100AW	20"	20"	2	25	Flat	3	340	615	No	\$3,149.00
48	Alweld	1552 LA 15"	15′	72"	52"	.100AW	22"	15"	2	30	Flat	3	350	710	No	\$3,299.00
49	Alweld	1552 LA 20"	15′	72"	52"	.100AW	22"	20"	2	30	Flat	3	350	710	No	\$3,299.00
50	Alweld	1552 VV LA 21"	15′	72"	52"	.100AW	22"	20"	2	40	Mod V	3	340	775	No	\$3,549.00
51	Alumacraft	1648 15" DS	16′	70"	48"	.070	21"	15"	3	35	Flat	4	285	1010	No	\$2,299.00
52	Alumacraft	1648 20" DS	16′	70"	48"	.070	21"	20"	3	35	Flat	4	285	1010	No	\$2,299.00
53	Alumacraft	1648 NCS 15"	16′	70"	48"	.070	21"	15"	2	35	Flat	4	260	1010	No	\$2,299.00
54	Alumacraft	1648 NCS 20"	16′	70"	48"	.070	21"	20"	2	35	Flat	4	260	1010	No	\$2,299.00
55	Lowe	16' Big Jon 15"	16′	70"	48"	.072	21"	15"	3	35	Flat	4	275	1014	Yes	\$2,499.00
Model	Guide		All-Weld	ed LW -	Livewell	NCS- N	o Cente	er Seat L	A - Open Ii	nterior	MV- Mo	dified \	V-Hull			
2.100,01																

Inventory Check

A.K. McCallum Co. checks our inventory daily, and attempts to keep the boats listed in our catalog in stock at all times. Due to circumstances beyond our control, this is not always possible. Before traveling a long distance for purchases, please call 1-800-682-2628 to check our inventory.

Jon Boat Specifications and Price List

C+l.					D - H		Side	т	Seats	A.A	Flat or	Pers	Boat		Live	AK's
Stock no.	Make	Model	Length	Beam	Bottom Width	Gauge	Ht	Transom Ht	(Incl. Deck)	Max H.P.	Mod V	Cap	Wt	Capacity	Well	Discount Price
56	Lowe	16' Big Jon 20"	16′	70"	48"	.072	21"	20"	3	35	Flat	4	275	1014	Yes	\$2,499.00
57	Alweld	1648 LA 15"	16′	68"	48"	.100 AW	20"	15"	2	40	Flat	3	355	960	No	\$2,999.00
58	Alweld	1648 LA 20"	16′	68"	48"	.100 AW	20"	20"	2	40	Flat	3	355	960	No	\$2,999.00
59	Alweld	1648 SS 20"	16′	68"	48"	.100 AW	20"	20"	2	40	Flat	4	410	880	No	\$3,399.00
60	Alweld	1648 Flat Marsh 15"	16′	67"	48"	.100 AW	20"	15"	2	40	Flat	4	420	880	No	\$3,999.00
61	Alweld	1648 Flat Marsh 20"	16′	67"	48"	.100 AW	20"	20"	2	40	Flat	4	420	880	No	\$3,999.00
62	Alumacraft	MV 1648 NCS 15" Floor	16′	70"	48"	.070	21"	15"	3	35	Mod V	4	310	1010	No	\$2,599.00
63	Alumacraft	MV 1648 NCS 20" Floor	16′	70"	48"	.070	21"	20"	3	35	Mod V	4	310	1010	No	\$2,599.00
64	Lowe	16' Big Jon MV 15"	16′	70"	48"	.072	21"	15"	3	35	Mod V	4	275	1014	Yes	\$2,599.00
65	Lowe	16' Big Jon MV 20"	16′	70"	48"	.072	21"	20"	3	35	Mod V	4	275	1014	Yes	\$2,599.00
66	Lowe	16' Big Jon MV 20" T Alum Floor	16′	70"	48"	.072	21"	20"	3	35	Mod V	4	295	1014	Yes	\$3,099.00
67	Lowe	16' MV 1648 AURA Alum Floor	16′	70"	48"	.072	21"	15"	2	35	Mod V	4	273	1014	No	\$2,799.00
68	Lowe	16' MV 1648 AURA Alum Floor	16′	70"	48"	.072	21"	20"	2	35	Mod V	4	275	1014	No	\$2,799.00
69	Alweld	1648 DS 15"	16′	68"	48"	.100 AW	20"	15"	3	40	Flat	4	350	960	No	\$2,749.00
70	Alweld	1648 DS 20"	16′	68"	48"	.100 AW	20"	20"	3	40	Flat	4	350	960	No	\$2,749.00
71	Alweld	1648 VV DS 16"	16′	68"	48"	.100 AW	20"	16"	3	50	Mod V	3	320	960	No	\$2,999.00
72	Alweld	1648 VV DS 21"	16′	68"	48"	.100 AW	20"	21"	3	50	Mod V	3	320	960	No	\$2,999.00
73	Alweld	1648 VV DS L/W 21"	16′	68"	48"	.100 AW	20"	21"	3	40	Mod V	4	350	960	Yes	\$3,199.00
74	Alweld	1648 VV LA 16"	16′	68"	48"	.100 AW	20"	16"	2	50	Mod V	3	320	960	No	\$3,199.00
75	Alweld	1648 VV LA 21"	16′	68"	48"	.100 AW	20"	21"	2	50	Mod V	3	320	960	No	\$3,199.00
76	Alweld	1648 VV Marsh 16"	16′	67"	48"	.100 AW	16"	21"	2	40	Mod V	4	420	880	No	\$4,199.00
77	Alweld	1648 VV Marsh 21"	16′	67"	48"	.100 AW	20"	21"	2	40	Mod V	4	420	880	No	\$4,199.00
78	Alweld	1648 VV Marsh Tiller Side LW 21"	16′	67"	48"	.100 AW	20"	21"	2	40	Mod V	4	420	880	No	\$4,599.00
79	Alweld	1648 VV Marsh Tiller Gun Box 21"	16′	67"	48"	.100 AW	20"	21"	2	40	Mod V	4	420	880	No	\$4,749.00
80	Lowe	16' Olympic Jon MV	16′	75"	52"	.072	21"	20"	3	35	Mod V	5	360	1216	Yes	\$3,299.00
81	Lowe	16' Olympic Jon MV Alum Floor	16′	75″	52"	.072	21"	20"	3	35	Mod V	5	380	1216	Yes	\$3,799.00
82	Alweld	1652 LA 15"	16′	72"	52"	.100 AW	22"	15"	2	40	Flat	3	380	960	No	\$3,599.00
83	Alweld	1652 LA 20"	16′	72"	52"	.100 AW	22"	20"	2	40	Flat	3	380	960	No	\$3,599.00
84	Alweld	1652 TLA Tunnel 20"	16′	72"	52"	.100 AW	22"	20"	2	40	Flat	3	420	960	No	\$3,899.00
85	Alweld	1652 VV TLA Tunnel 21"	16′	72"	52"	.100 AW	22"	20"	2	50	Mod V	3	420	960	No	\$4,149.00
86	Alweld	1652 DS 20"	16′	72"	52"	.100 AW	22"	20"	3	40	Flat	4	390	960	No	\$3,199.00
87	Alweld	1652 VV DS L/W 21"	16′	72"	52"	.100 AW	22"	21"	3	40	Mod V	4	390	960	Yes	\$3,899.00
88	Alweld Plain	1652 Flat Marsh 20"	16′	72"	52"	.100 AW	22"	20"	2	50	Flat	4	440	960	No	\$4,099.00
89	Alweld	1652 Flat Marsh 20"	16′	72"	52"	.100 AW	22"	20"	2	50	Flat	4	450	960	No	\$4,649.00
90	Alweld	1652 Flat Marsh L/W 20"	16′	72"	52"	.100 AW	22"	21"	2	50	Mod V	4	390	880	No	\$5,199.00
91	Alweld	1652 VV LA 21"	16′	72"	52"	.100 AW	22"	21"	2	50	Mod V	4	430	960	No	\$3,849.00
92	Alweld	1652 VV Marsh 21"	16′	72"	52"	.100 AW	22"	21"	2	50	Mod V	4	430	960	No	\$4,899.00
93	Alweld	1652 VV L/W Marsh 21"	16′	72″	52″	.100 AW	22"	21"	2	50	Mod V	4	440	960	Yes	\$5,199.00
94	Roughneck	1655 BR Alum Floor	16′	77.5"	55"	.100 AW	22.5"	20″	2	40	Flat	4	552	1023	No	\$3,999.00
95	Alweld	1752 DS 20"	17′	72″	52"	.100 AW	22″	20″	3	40	Flat	4	380	960	No	\$3,449.00
96	Alweld	1752 LA 20"	17′	72"	52"	.100 AW	22"	20"	2	40	Flat	4	380	960	No	\$3,849.00
97	Alweld	1752 Flat Marsh 20"	17"	72"	52"	.100 AW	22"	20"	2	50	Flat	4	460	960	No	\$4,999.00
98	Alweld	1752 VV LA 21"	17'	72"	52"	.100 AW	22″	21"	2	50	Mod V	4	380	960	No	\$3,999.00
99	Alweld	1752 VV Marsh 21"	17′	72"	52"	.100AW	22"	21"	2	50	Mod V	4	450	800	No	\$5,199.00
100	Roughneck	1755 BR Alum Floor	17'	77.5"	55"	.100AW	22.5"	20″	2	40	Flat	5	598	1333	No	\$4,699.00
101	Alweld	1756 Flat Marsh 20"	17′	76"	56"	.100 AW	22"	21"	2	50	Flat	4	480	800	No	\$5,549.00
102	Alweld	1756 VV Marsh 21"	17'	76"	56"	.100 AW	22"	21"	2	50	Mod V	4	460	800	No	\$5,849.00
103	Xpress	HD17 VJ Floor	17′	85"	60"	.100 AW	25"	21"	2	70	Mod V	5	650	1275	No	\$6,799.00
104	Lowe	18' Olympic Jon MV	18′	75"	52"	.072	20"	20"	4	45	Mod V	6	450	1445	Yes	\$3,499.00
105	Lowe	18' MV 1852 AURA Alum Floor	18′	75"	52"	.072	20"	20"	4	45	Mod V	6	450	1445	Yes	\$3,799.00
106	Lowe	18' MV 1852 AURA Alum Floor LW	18′	75"	52"	.072	20"	20"	4		Mod V	6	450	1445	Yes	\$3,999.00
107	Alweld	1856 Flat Marsh Tiller	18′	76"	56"	.100 AW	22"	20"	2	50	Flat	4	480	1100	No	\$5,849.00
108	Alweld	1856 VV Marsh Tiller	18′	76"	56"	.100 AW	22"	20"	2	50	Mod V	4	480	1100	No	\$6,199.00
109	Alweld	1856 VV Marsh Tiller Tunnel	18′	76"	56"	.100 AW	22"	20"	2	50	Mod V	4	480	1100	No	\$6,499.00
110	Alweld	1860 Flat Marsh Tiller	18′	82"	60″	.100 AW	24"	20"	2	90	Flat	4	715	1100	No	\$6,599.00
111	Alweld	1860 VV Marsh Tiller	18′	82″	60″	.100 AW	24"	21"	2	90	Mod V	4	735	1100	No	\$6,999.00
	0.41		A 11 3 1 1 1 1	1.55								1.6				
Model	Guide	AW-	All-Weld	led LW -	Livewell	NC5- N	o Cente	er Seat L	A - Open Ir	nterior	MV - Mo	ditied \	v-Hull			

Jon Boat with Steering Specifications and Price List

Stock no.	Make	Model	Length	Beam	Bottom Width	Gauge	Side Ht	Transom Ht	Seats (Incl. Deck)	Max H.P.	Flat or Mod V	Pers Cap	Boat Wt	Capacity	Live Well	AK's Discount Price
112	Roughneck	1860 BR AW Floor	18′	84"	60″	.100 AW	24.5"	20"	2	50	Flat	6	716	1474	No	\$5,299.00
113	Xpress	HD18 VJ Floor	18′	85"	60″	.100 AW	24"	21"	2	70	Mod V	6	700	1416	No	\$7,299.00
114	Roughneck	2070 BR Alum Floor	20′	94"	70"	.100 AW	24.5"	20"	2	65	Flat	6	816	1569	No	\$5,899.00
115	Xpress	HD20 VJ Floor	20′	98′	68′	.100 AW	26′	21′	2	115	Mod V	8	850	1900	No	\$8,899.00
116	Sea Ark	MV 2072 AW	20′	95"	72"	.125AW	28"	20"	2	90	Mod V	11	775	2300	No	\$7,099.00
117	Sea Ark	MV 2072 AW Alum Floor	20′	95"	72"	.125AW	28"	20"	2	90	Mod V	11	910	2300	No	\$8,999.00
118	Sea Ark	MV 2472 AW	24'	95"	72"	.125AW	28"	20"	2	130	Mod V	15	925	2800	No	\$7,799.00
119	Sea Ark	MV 2472 AW Alum Floor	24′	95"	72"	.125AW	28"	20"	2	130	Mod V	15	1030	2800	No	\$10,099.00
120	Sea Ark	MV 2672 AW	26′	95"	72"	.125AW	28"	20"	2	150	Mod V	17	975	3500	No	\$8,699.00
121	Sea Ark	MV 2672 AW Alum Floor	26′	95″	72"	.125AW	28"	20"	2	150	Mod V	17	1075	3500	No	\$11,199.00
Model	Model Guide AW- All-Welded LW- Livewell NCS- No Center Seat LA- Open Interior MV- Modified V-Hull															



HD VEE SERIES

122 HD17 VJ Alum. Floor/Liner	\$6,799.00
123 HD18 VJ Alum. Floor/Liner	\$7,299.00
124 HD20 VI Alum, Floor/Liner	\$8.899.00







Sea Ark MV 1648 special AW Floor, Navigation lights, switch panel, trolling motor bracket, front deck seat base. \$3,999.00








Sea Ark MV 2072 FX standard CC, Navigation lights, trolling motor bracket, bilge pump, aerated live well, leaning post, rear lid, windshield, grab rail, SST ladder, bow storage, anchor locker, pods, cleats, .125 gauge floor. \$12,999.00






Built Tough to Handle Those Tough

YAMAHA° When you want the best	POWER UP	-GRADE CHART	YAMAHA° When you would the best
	YAHAMA POWER UP-GRAD	E FOR FOUR-STROKE OUTBOARDS	
25 LC TO 40	ADD \$1,750.00	\$4,949.00	\$6,699.00
40 TO 50	ADD \$600.00	\$6,699.00	\$7,299.00
40 TO 60	ADD \$1,300.00	\$6,699.00	\$7,999.00
40 TO 70	ADD \$1,900.00	\$6,699.00	\$8,599.00
50 TO 60	ADD \$700.00	\$7,299.00	\$7,999.00
50 TO 70	ADD \$1,300.00	\$7,299.00	\$8,599.00
50 TO 90	ADD \$2,200.00	\$7,299.00	\$9,499.00
60 TO 70	ADD \$600.00	\$7,999.00	\$8,599.00
60 TO 90	ADD \$1,500.00	\$7,999.00	\$9,499.00
60 TO 115	ADD \$2,280.00	\$7,999.00	\$10,599.00
70 TO 90	ADD \$900.00	\$8,599.00	\$9,499.00
70 TO 115	ADD \$1,680.00	\$8,599.00	\$10,279.00
90 TO 115	ADD \$780.00	\$9,499.00	\$10,279.00
115 TO 150	ADD \$5,620.00	\$10,279.00	\$15,299.00


*Prices from this chart are Package Motor Prices from page 12

LOAD RIFE TRAILERS


STANDARD	TRAILERS	FOR JON BO	ATS, TRI-HULLS AND SEMI	-VEE'S
MAKE MODE	CAPACITY	TIRE SIZE	DISTANCE BETWEEN FENDERS	A.K.'S DISCOUNT PRICE
Load Rite 1080057W	800	8B	41"	\$729.00
its Jon Boats 10'-12' up to a 36" bottom LED Light				
oad Rite 1480057W	800	8B	41"	\$779.00
its Jon Boats 12'-14' up to a 36" bottom LED Light				
oad Rite 14F1000W7	1000	12B	49"	\$879.00
its Jon Boats 14' up to a 48" bottom Torsion Axle,	ED Lights			
oad Rite 14F1000WT Deluxe	1000	12B	49"	\$1,049.00
its Jon Boats 14' up to a 48" bottom/Features: Co	peted, Drive on Guid	les, Tongue Jack, Torsion A	Axle and LED Lights	
oad Rite 16F1200W7	1200	12B	49"	\$929.00
its Jon Boats 15'-16' up to a 48" bottom Torsion A	kle, LED Lights			
oad Rite 16F1200AKWT Deluxe	1200	12B	49"	\$1,099.00
its Jon Boats 15'-16' up to a 48" bottom/Features	Carpeted, Drive on (Guides, Tongue Jack, Torsi	on Axle and LED Lights	
oad Rite 16170068DAKWT Deluxe	1700	13C	53"	\$1,449.00
its Jon Boats 15'-16' up to a 51" bottom/Features:	Carpeted, Drive on G	uides, Tongue Jack, Alum.	Fenders w/Carpeted Fender-boards, and LED Lights	
oad Rite 16170076AKWT Deluxe	1700	13C	62"	\$1,479.00
its Jon Boats 15'-16' up to a 60" bottom/Features	PVC Drive on Guide	s, Tongue Jack, Torsion Ax	le and LED Lights	
oad Rite 18150076DAKWT Deluxe	1500	13C	61"	\$1,579.00
Fits Jon Boats 17'-18' up to a 60" bottom/Features:	Carpeted, Drive on G	uides, Tongue Jack, Alum.	Fenders w/Carpeted Fender-boards, and LED Lights	
oad Rite 18150076AKWT Deluxe	1500	13C	62"	\$1, 579.00
its Jon Boats 17'-18' up to a 60" bottom/Features	60" PVC Drive on G	uides, Tongue Jack, Torsio	n Axle and LED Lights	
















LOAD RIFE TRAILERS

		I-BI	EAM ALUMII	NUM TRAILERS	
MAKE	MODEL	CAPACITY	TIRE SIZE	DISTANCE BETWEEN FENDERS	A.K.'S DISCOUNT PRICE
Load Rite	LR-AB17180072	1800	13C	53″	\$1,699.00
Fits Jon Boats 16	6'-17' up to a 52" bottom/Features: 60	" PVC Drive on G	uides, Tongue Jack and LE	D Lights	
Load Rite	LR-AB17220080	2200	13C	64"	\$1,799.00
Fits Jon Boats 16	6'-17' up to a 60" bottom/Features: 60	" PVC Drive on G	uides, Tongue Jack and LE	D Lights	
Load Rite	LR-AS18245090SS	2200	14C	62″	\$2,099.00
Fits Jon Boats 17	7'-18' up to a 60" bottom/Features: 60	" PVC Drive on G	uides, Tongue Jack, Torsio	n Axle and LED Lights	
Load Rite	LR-AS213100102TSS	3100	14C	80″	\$2,299.00
Fits Jon Boats 19	9'-20' up to a 72" bottom/Features: 60	" PVC Drive on G	uides, Tongue Jack, Torsio	n Axle, and LED Lights	
Load Rite	LR-AS22T5200102TSS	5200	14C	80″	\$3,199.00
Fits Jon Boats 19	9'-20' up to a 72" bottom/Features: 60	" PVC Drive on G	uides, Tongue Jack, Torsio	n Axle, LED Lights, Tandem Axle	
Load Rite	LR-AS25T4000102TSV81	4000	14C	80″	\$3,599.00
Fits Jon Boats 22	2'-24' up to a 72" bottom/Features: 60	" PVC Drive on G	uides, Tongue Jack, Torsio	n Axle, LED Lights, Tandem Axle	
Load Rite	LR-5SAC23T5200102LTB1	5200	14C	82″	\$3,499.00
Fits Jon Boats 21	1'-22' up to a 80" bottom/Features: 60	" PVC Drive on G	uides, Tongue Jack, Torsio	n Tandem Axle, LED Lights, Brakes	
Load Rite	LR-5SAC25T6000102LTB1	6000	14C	82"	\$3,649.00
Fits Jon Boats 22	2'-24' up to a 80" bottom/Features: 60	" PVC Drive on G	uides, Tongue Jack, Torsio	n Tandem Axle, LED Lights, Brakes	

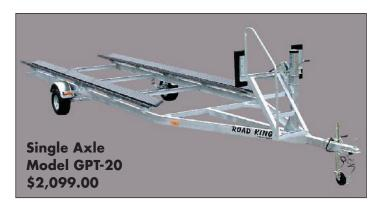







TRAILER REFERENCE GUIDE

		P	ONTOON BOAT	T TRAILERS						
MAKE	MODEL	CAPACITY	BOAT LENGTHS	TIRE SIZE	COUPLER	A.K.'S DISCOUNT PRICE				
Road King	GPT-20	2700	18'-20'	10" LRE	2"	\$2,099.00				
Standard features: G	alvanized frame, ho	ardware, rims, ax	de, bunks with slicks, waterp	roof running lights, auto	lube hubs, ladder,	caster jack				
Fits 18'-20' Pontooi	n Boats, 76" frame	/4" channel	·							
Road King	GPT-24T	3000	22'-24'	10" LRE	2"	\$2,799.00				
Standard features: Tandem Axle, Galvanized frame, hardware, rims, axle, bunks with slicks, waterproof running lights, auto lube hubs, ladder, caster jack										
Fits 22'-24' Pontoo	n Boats, 76" frame	/4" channel								





Since 1945, A.K. McCallum Co. has one of the best fresh and saltwater tackle departments in the South featuring brands, Star Rods, Cashion Rods, Shimano, Lew's, Penn, Abu-Garcia, Daiwa, Zoom, Blue Water Candy Tackle, Huk Clothing and much more!!





Four-Stroke Outboards

		5	N44 - 1	0	0	Shaft	Tril.	A.K.'s Disc	
Model	Horsepower	Four-stroke Description	Weight	Starter	Steering	Length	Tilt	Loose Price	Package Price
F2.5SMHB	2.5	Rope Start/Short Shaft	37	Manual	Tiller	15"	Manual	\$969.00	\$959.00
F4 SMHA	4	Rope Start/Short Shaft	60	Manual	Tiller	15"	Manual	\$1,499.00	\$1,483.00
F6 SMHA	6	Rope Start/Short Shaft	60	Manual	Tiller	15"	Manual	\$1,739.00	\$1,715.00
F8 SMHB	8	Rope Start/Short Shaft	83	Manual	Tiller	15"	Manual	\$2,249.00	\$2,217.00
F9.9 SMHB	9.9	Rope Start/Short Shaft	88	Manual	Tiller	15"	Manual	\$2,579.00	\$2,539.00
F15 SMHA	15	Rope Start/Short Shaft	114	Manual	Tiller	15"	Manual	\$2,979.00	\$2,919.00
F15 SEHA	15	Elec. Start/Short Shaft	118	Electric	Tiller	15"	Manual	\$3,199.00	\$3,139.00
F20 SMHB	20	Rope Start/Short Shaft	126	Manual	Tiller	15"	Manual	\$3,479.00	\$3,399.00
F20 LMHB	20	Rope Start/Long Shaft	130	Manual	Tiller	20"	Manual	\$3,559.00	\$3,479.00
F20 SWHB	20	Elec. Start/Short Shaft	130	Electric	Tiller	15"	Manual	\$3,819.00	\$3,739.00
F20 LWHB	20	Elec. Start/Long Shaft	137	Electric	Tiller	20"	Manual	\$3,929.00	\$3,849.00
F20 LWPHB	20	Elec. Start/Power Tilt/Long Shaft	139	Electric	Tiller	20"	Electric	\$4,199.00	\$4,119.00
F20 LWPB	20	Elec. Remote/Power Tilt/Long Shaft	139	Electric	Remote	20"	Electric	\$4,799.00	\$4,719.00
F25 SWHC	25	Elec Start/Short Shaft	132	Electric	Tiller	15"	Manual	\$3,999.00	\$3,899.00
F25 SWC	25	Elec. Remote/Short Shaft	126	Electric	Remote	15"	Manual	\$4,499.00	\$4,399.00
F25 LWHC	25	Elec Start/Long Shaft	137	Electric	Tiller	20"	Manual	\$4,099.00	\$3,999.00
F25 LC	25	Elec. Remote/T&T/Long Shaft	141	Electric	Remote	20"	Electric	\$5,049.00	\$4,949.00
F25 LWTC	25	Elec. Remote/T&T/Long Shaft	143	Electric & Pull	Remote	20"	Electric	\$5,199.00	\$5,099.00
F30 LEHA	30	Elec. Start/Nitro Assist Tilt/Long Shaft	227	Electric	Tiller	20"	Manual	\$5,549.00	\$5,419.00
F30 LA	30	Elec. Remote/T&T/Long Shaft	216	Electric	Remote	20"	Electric	\$6,319.00	\$6,199.00
F40 LEHA	40	Elec. Start/Nitro Assist Tilt/Long Shaft	216	Electric	Tiller	20"	Manual	\$5,999.00	\$5,839.00
F40 LA Tiller	40	Elec. Start/T&T/Long Shaft	216	Electric	Tiller	20"	Electric	\$7,209.00	\$7,049.00
F40 LA	40	Elec. Remote/T&T/Long Shaft	216	Electric	Remote	20"	Electric	\$6,859.00	\$6,699.00
F50 LB	50	Elec. Remote/T&T/Long Shaft	249	Electric	Remote	20"	Electric	\$7,499.00	\$7,299.00
F60 LB	60	Elec. Remote/T&T/Long Shaft	249	Electric	Remote	20"	Electric	\$8,239.00	\$7,999.00
F70 LA	70	Elec. Remote/T&T/Long Shaft	257	Electric	Remote	20"	Electric	\$8,879.00	\$8,599.00
F90 LB	90	Elec. Remote/T&T/Long Shaft	366	Electric	Remote	20"	Electric	\$9,859.00	\$9,499.00
F115 LB	115	Elec. Remote/T&T/Long Shaft	401	Electric	Remote	20"	Electric	\$10,739.00	\$10,279.00
VF115 LA SHO	115	Elec. Remote/T&T/Long Shaft	377	Electric	Remote	20"	Electric	\$11,059.00	\$10,599.00
F150 XB	150	Elec. Remote/T&T/Extra Long Shaft	491	Electric	Remote	25"	Electric	\$13,899.00	\$13,299.00

^{2.5, 4, 6} hp features integral fuel tank / 4 thru 9.9 hp features a 3 gal. remote tank & hose / 15 thru 30 hp features a 6 gal. remote tank & fuel hose / 40 & Up hp features a 6, 9 or 12 gal. remote tank & hose. All remote start models include control box, shift cables, tank, and fuel hose. All Yamaha motors include an aluminum propeller.

Jet Outboards

F40 JEHA	30	Elec Start/Long Shaft	227	Manual	Tiller	20"	Manual	\$6,509.00	\$6,349.00
F40 JEA	30	Elec. Remote/Long Shaft	219	Electric	Remote	20"	Manual	\$6,859.00	\$6,699.00
F60 JB	40	Elec. Remote/T&T/Extra Long Shaft	259	Electric	Remote	25"	Electric	\$8,539.00	\$8,299.00
F90 JA	65	Elec. Remote/T&T/Extra Long Shaft	391	Electric	Remote	25"	Electric	\$10,359.00	\$9,999.00
F115 JB	80	Elec. Remote/T&T/Extra Long Shaft	402	Electric	Remote	25"	Electric	\$11,759.00	\$11,299.00

In Jet Horsepower, the higher number is Powerhead size, the lower number is True Horsepower.

All Jet Outboard Models include Control Box/Shift Cables/ 12 Gal. Fuel Tank and Fuel Hose. (Availability subject to production schedule.)

15" Transom height requires short shaft engines. 20" Transom height requires long shaft engines. (Yamaha Motor availability subject to production schedule)

\$200.00 Up Charge for Binnacle Mounts on most engines.



TOHATSU

Outboards





						Shaft		A.K.'s Disco	
Model	Horsepower	Four-stroke Description	Weight	Starter	Steering	Length	Tilt	Loose Price	Package Price
MFS6CS	6	Rope Start/Short Shaft	55	Manual	Tiller	15"	Manual	\$1,489.00	\$1,465.00
MFS8BS	8	Rope Start/Short Shaft	81	Manual	Tiller	15"	Manual	\$1,879.00	\$1,847.00
MFS9.8BS	9.8	Rope Start/Short Shaft	81	Manual	Tiller	15"	Manual	\$2,129.00	\$2,089.00
MFS9.8BEFS	9.8	Elec. Tiller/Short Shaft	81	Electric	Tiller	15"	Manual	\$2,339.00	\$2,299.00
EFIMFS9.9ES	9.9	Rope Start/Short Shaft	94	Manual	Tiller	15"	Manual	\$2,389.00	\$2,349.00
EFIMFS9.9EEFS	9.9	Elec. Tiller/Short Shaft	94	Electric	Tiller	15"	Manual	\$2,589.00	\$2,549.00
EFIMFS9.9EEPS	9.9	Elec. Remote/Short Shaft	94	Electric	Remote	15"	Manual	\$2,929.00	\$2,889.00
EFIMFS15ES	15	Rope Start/Short Shaft	94	Manual	Tiller	15"	Manual	\$2,619.00	\$2,559.00
EFIMFS15EEFS	15	Elec. Tiller/Short Shaft	94	Electric	Tiller	15"	Manual	\$2,899.00	\$2,839.00
EFIMFS20ES	20	Rope Start/Short Shaft	94	Manual	Tiller	15"	Manual	\$2,999.00	\$2,919.00
EFIMFS20EEFS	20	Elec. Tiller/Short Shaft	94	Electric	Tiller	15"	Manual	\$3,249.00	\$3,169.00
EFIMFS20EEFL	20	Elec. Tiller/Long Shaft	94	Electric	Tiller	20"	Manual	\$3,299.00	\$3,219.00
EFIMFS20EEPTS	20	Elec. Remote Power Tilt/Short Shaft	94	Electric	Remote	15"	Electric	\$3,799.00	\$3,719.00
EFIMFS20EEPTL	20	Elec. Remote Power Tilt/Long Shaft	94	Electric	Remote	20"	Electric	\$3,859.00	\$3,779.00
MFS25CES-T	25	Elec. Tiller/Short Shaft	150	Electric	Tiller	15"	Manual	\$4,369.00	\$4,269.00
MFS25CEL-R	25	Elec. Remote/T&T/Short Shaft	150	Electric	Remote	15"	Electric	\$4,669.00	\$4,569.00
MFS25CETL-T	25	Elec. Tiller/T&T/Long Shaft	150	Electric	Tiller	20"	Electric	\$4,699.00	\$4,599.00
MFS25CETL-R	25	Elec. Remote/T&T/Long Shaft	155	Electric	Remote	20"	Electric	\$4,699.00	\$4,599.00
MFS30CETL-T	30	Elec. Tiller/T&T/Long Shaft	150	Electric	Tiller	20"	Electric	\$5,059.00	\$4,939.00
MFS30CETL-R	30	Elec. Remote/T&T/Long Shaft	155	Electric	Remote	20"	Electric	\$5,059.00	\$4,939.00
MFS40AETL-T	40	Elec. Tiller/T&T/Long Shaft	214	Electric	Tiller	20"	Electric	\$6,379.00	\$6,239.00
MFS40AETL-R	40	Elec. Remote/T&T/Long Shaft	214	Electric	Remote	20"	Electric	\$6,379.00	\$6,239.00
MFS50AETL-T	50	Elec. Tiller/T&T/Long Shaft	214	Electric	Tiller	20"	Electric	\$6,739.00	\$6,539.00
MFS50AETL-R	50	Elec. Remote/T&T/Long Shaft	214	Electric	Remote	20"	Electric	\$6,739.00	\$6,539.00

6 Hp thru 20 Hp features a 3 Gallon Remote Tank, Hose And Propeller. 25 Hp and 30 Hp Feature 6 Gallon Fuel Tank, Fuel Hose, And Propeller. 40 Hp And 50 Hp Features a 6, 9, or 12 Gallon Fuel, Fuel Hose And Propeller. All Tohatsu Remote Start Four Stroke Models Include Control Box, Shift Cables, Fuel Tank, and Propeller.



With your purchase of a complete boat, motor, and trailer package, you receive a \$4.00 per horsepower rebate on the motor price. To qualify, you must purchase all three pieces at the same time and transaction.

NOTICE: You save 4% on tax when you purchase a motor with a boat; a motor purchased by itself is taxed 7% and when purchased with a boat, the tax is 3%.



For 2019: The Tohatsu 9.8 HP Motor is still available as a carbureted motor. The NEW 9.9 join's all Tohatsu motors 15 HP and larger, as fuel injected motors.

-ower ech! PROPELLERS

Stainless Steel Propellers

A.K. buys these propellers directly from the factory, which allows us to offer huge savings.

These propellers offer top quality, durability, and performance


10 x 11 SST TLR3 \$283.	ice A.K.'s Price	Regular Price
1=10	\$239.99	\$283.52
	\$239.99	\$283.52
10 x 12 SST TLR3 \$283.	\$239.99	\$283.52

For 70-130 hp Yamaha Fits Most Two or Four Stroke Outboards	Regular Price	A.K.'s Price
13.25 x 13 SST RED3	\$392.64	\$299.99
13.25 x 14 SST RED3	\$392.64	\$299.99
13.25 x 15 SST RED3	\$392.64	\$299.99
13.25 x 16 SST RED3	\$392.64	\$299.99
13.25 x 17 SST RED3	\$392.64	\$299.99

For 40-60 hp Yamaha Fits Most Two or Four Stroke Outboards	Regular Price	A.K.'s Price	ı
10.25 x 11 SST REB3R	\$326.54	\$279.99	ı
10.25 x 12 SST REB3R	\$326.54	\$279.99	ı
10.25 x 13 SST REB3R	\$326.54	\$279.99	ĺ

For 150-250 hp Yamaha Fits Most Two or Four Stroke Outboards	Regular Price	A.K.'s Price
10.25 x 11 SST REB3R	\$438.49	\$349.99
10.25 x 12 SST REB3R	\$438.49	\$349.99
10.25 x 13 SST REB3R	\$438.49	\$349.99

Alumacraft Boats



Lowe Jon Boats



#1 Lowe 10' Little Jon

\$699.00



#3 Lowe 1040 #8 Lowe 1240

\$799.00 \$1,049.00



#4 Lowe 12' Little Jon

\$799.00




#17 Lowe 14' Rover Jon LW MV

\$1,799.00



#32/#33 Lowe 14' Big Jon 15"/20"

\$2,299.00



#34/#35 Lowe 14' Big Jon MV 15"/20"

\$2,399.00



#55/#56 Lowe 16' Big Jon 15"/20"


\$2,499.00



#64/#65 Lowe 16' Big Jon MV 15"/20" \$2,599.00 available with optional aluminum floor \$500.00 up-charge



#67/#68 Lowe 1648 AURA MV with floor 15"/20" \$2,799.00



#80 Lowe 16' Olympic Jon MV \$3,299.00 available with optional aluminum floor \$500.00 up-charge

BIG RIVER SERIES

Roughneck Jon Boats

#100 RX 1655 BR - Alum. Floor	\$3,999.00
#106 RX 1755 BR - Alum. Floor	\$4,699.00
#114 RX 1860 BR - Alum. Floor	\$5,299.00
#118 RX 2070 BR - Alum. Floor	\$5,899.00



A.K.'S MOST POPULAR TILLER STEERING PACKAGES

Tiller Steering Packages

12' Alumacraft Model 1236 (#6)\$799.00	
Tohatsu 9.8 h.p. Four-stroke Manual Start Outboard Motor\$2,089.00	
Load Rite 1080057W Galvanized Trailer\$729.00	ALUMAREMATE
Tongue Jack\$34.99	
Tie Down Strap	COMBREE OF PRESENTAL
Includes: 3 Gal Tank/Hose/Alum Prop	STOCK NO. #124
	\$3,665.98
14' Alumacraft Model 1436 Lite-Weight (#12)\$849.00	
Tohatsu 9.8 h.p. Four-stroke Manual Start Outboard Motor\$2,089.00	
Load Rite 1480057W Galvanized Trailer	RUMACRAIL
Tongue Jack\$34.99	
Tie Down Strap\$13.99	LOADHITE 3 A SIPLEPURE
Includes: 3 Gal Tank/Hose/Alum Prop	
melodes. 6 Gar family Hose, 7 Month Hop	\$3,765.98
14' Alweld Model 1436 SS All-Weld (#16)\$2,499.00	_ #I
Tohatsu 9.8 h.p. Four-Stroke Manual Start Outboard Motor\$2,089.00	
Load Rite 1480057W Galvanized Trailer\$779.00	MARTIN
Tongue Jack\$34.99	
Tie Down Strap\$13.99	White the state of
Includes: 3 Gal. Tank/ Hose/ Alum Pro	
*Includes: Floor, Running Lights, Trolling Motor Mount & Wiring	STOCK NO. #126 \$5,415.98
	10, 20 2
14' Alumacraft Model 1442 (#19)\$1,699.00	- A Town
Tohatsu 20 h.p. Four Stroke Electric Start Long Shaft Outboard Motor\$3,219.00	
Load Rite 14F1000WT Galvanized Trailer (12" Wheels)	ALUMACRAFT
Battery & Box\$109.98	
Tongue Jack\$34.99	LOADRITE , ANIMESAUMES
Tie Down Strap\$13.99	
Includes: 3 Gal Tank/Hose/Alum Prop	\$5,955.96
14' Alweld Model 1442 LA All-Weld (#23)\$2,299.00	7
Tohatsu 20 h.p. Four Stroke Electric Start Short Shaft Outboard Motor\$3,169.00	
Load Rite 14F1000WT Galvanized Trailer (12" Wheels)\$879.00	MINTELO
Battery & Box\$109.98	
Tongue Jack\$34.99	EMADRITE : APIPLECUES
Tie Down Strap\$13.99	
Includes: 3 Gal Tank/Hose/Alum Prop	\$6,505.96
14' Alweld Model 1448 DS (#37)\$2,499.00	
Yamaha F25 LWHC Four Stroke Tiller-Electric Start Long Shaft Outboard Motor\$3,999.00	
Load Rite 14F1000WT Galvanized Trailer (12" Wheels)\$879.00	MINTEL
Rigging\$50.00	
Battery & Box	LOADHITY AND PROPERTY.
Tongue Jack	
Tie Down Strap	STOCK NO. #129
Includes: 6 Gal Tank/Hose/Alum Prop	\$7,585.96

^{*} Customer Notice: Boat, Motor, Trailer Prices on this page are figured with Package Motor Prices from Pages 12-13.

A.K.'s Web Page www.akmccallum.com

^{*} Deluxe trailer includes drive on guides and tongue jack.

A.K.'S MOST POPULAR TILLER STEERING PACKAGES

Tiller Steering Packages

14' Alweld Model 1448 LA (#39)	STOCK NO. #130 \$7,835.96
16' Lowe Model 1648 MV Big Jon (#65)	STOCK NO. #131 \$7,905.96
16' Alweld Model 1648 VV Marsh All-Weld (#77) \$4,199.00 Yamaha F25 LWHC Four Stroke Tiller-Electric Start Long Shaft Motor \$3,999.00 Load Rite 16F1200AKWT Deluxe Galvanized Trailer	STOCK NO. #132 \$9,487.97
16' Alweld Model 1652 LA All-Weld (#83)	STOCK NO. #133 \$9,250.97
16' Alweld Model 1652 VV Marsh All-Weld (#92) \$4,899.00 Yamaha F40 LEHA Four Stroke Tiller Elec. Start Nitro Assist Tilt Long Shaft Motor .\$5,839.00 Load Rite 16170076AKWT Deluxe Galvanized Trailer\$1,479.00 Rigging	STOCK NO. #134 \$12,482.97
17' Alweld Model 1752 VV LA All-Weld (#98)\$3,999.00 Yamaha F40 LEHA Four Stroke Tiller-Elec. Start Nitro Assist Tilt Long Shaft Motor\$5839.00 Load Rite 18150076AKWT Deluxe Galvanized Trailer\$1,579.00 Rigging\$50.00 Battery & Box\$109.98 Tie Down Strap\$13.99 Fuel/Water Separator Installed\$75.00 Includes: 6 Gal Tank/Hose/Alum Prop	STOCK NO. #135 \$11,665.97

^{*} Customer Notice: Boat, Motor, Trailer Prices on this page are figured with Package Motor Prices from Pages 12-13.

^{*} Deluxe trailer includes drive on guides and tongue jack.

A.K.'S MOST POPULAR CONSOLE STEERING PACKAGES

Console Steering Packages

ALUMING THE TAX AND THE TAX AN	14' Alumacraft Model 1442 Side Console Sport Pkg\$2,168.98 Tohatsu 20 HP Four-Stroke Remote Elec. Start Short Shaft Power Tilt Motor .\$3,719.00 Load Rite 14F1000WT Galvanized Trailer (12" Wheels)
STOCK NO. #136 \$7,150.94	Tongue Jack
STOCK NO. #137 \$7,300.94	15' Alumacraft Model 1542 Side Console Sport Pkg\$2,268.98 Tohatsu 20 HP Four-Stroke Remote Elec. Start Short Shaft Power Tilt Motor\$3719.00 Load Rite 16F1200WT Galvanized Trailer (12" Wheels)\$929.00 Rigging\$225.00 Battery & Box\$109.98 Tongue Jack\$34.99 Tie Down Strap\$34.99 Includes: 3 Gal. Tank/Hose/Alum. Prop *Boat Shown with Optional Seats
STOCK NO. #138 \$10,795.95	Yamaha F25 LC Four-Stroke Remote Elec. Start Long Shaft Power Trim & Tilt Motor \$4,949.00 Load Rite 16170076AKWT Deluxe Galvanized Trailer (12" Wheels) \$1,479.00 Rigging
STOCK NO. #139 \$111,082.95	16' Alweld Model 1648 VV Marsh Sport Side Console \$4,668.98Yamaha F25 LC Four-Stroke Remote Elec. Start Long Shaft Power T&T Motor \$4,949.00Load Rite 16F1200AKWT Deluxe Galvanized Trailer
STOCK NO. #140 \$9,565.94	16' Lowe Model 1648 MV Big Jon Sport CC 20" T Pkg \$3,168.97 Yamaha F25 LC Four-Stroke Remote Elec. Long Shaft Power Tilt & Trim Motor \$4,949.00 Load Rite 16F1200AKWT Deluxe Galvanized Trailer (12" Wheels) . \$1,099.00 Rigging
STOCK NO. #141 \$9,465.95	16' Alumacraft Model MV 1648 NCS Sport SC Floor 20" T \$3,068.98 Yamaha F25 LC Four-Stroke Remote Elec. Long Shaft Power Tilt & Trim Motor \$4,949.00 Load Rite 16F1200AKWT Deluxe Galvanized Trailer 12" Wheels \$1,099.00 Rigging \$225.00 Battery & Box \$109.98 Tie Down Strap \$13.99 Includes: 6 Gal. Tank/Hose/Alum Prop *Boat Shown with Optional Seat, Windshield

^{*} Customer Notice: Boat, Motor, Trailer Prices on this page are figured with Package Motor Prices from Pages 12-13.

^{*} Deluxe trailer includes drive on guides and tongue jack.

A.K.'S MOST POPULAR CONSOLE STEERING PACKAGES

Console Steering Packages

STOCK NO. #142 \$10,845.95	16' Alweld Model 1652 LA AW Sport SC 20" T
STOCK NO. #143 \$14,087.95	16' Alweld 1652 VV Sport SC 20" T
STOCK NO. #144 \$13,570.95	16' Alweld 1752 VV LA Sport SC with Strong Box 20" T\$4,828.98Yamaha F40 LA Four-Stroke Remote Elec. Start Long Shaft Power T&T Motor \$6,699.00Load Rite 16170076AKWT Deluxe Galvanized Trailer (13" Wheels) \$1,579.00Rigging
STOCK NO. #145 \$16,087.95	17' Alweld 1856 VV Marsh Std SC
STOCK NO. #146 \$17,387.95	18' Alweld 1856 VV Marsh Std SC\$6,668.98Yamaha F50 LB Four-Stroke Remote Elec. Long Shaft Power T&T Motor\$8,599.00Load Rite 18150076AKWT Deluxe Galvanized Trailer\$1,579.00Rigging\$325.00Battery & Tray\$113.98Tie Down Strap\$26.99Fuel/Water Separator Installed\$75.00Includes: 6 Gal. Tank/Hose/Alum Prop.
	18' Alweld VV Marsh CC LW 20" T

^{*} Customer Notice: Boat, Motor, Trailer Prices on this page are figured with Package Motor Prices from Pages 12-13.

^{*} Deluxe trailer includes drive on guides and tongue jack.

A.K.'S TOP CHOICE PACKAGES\$799.00 12' Alumacraft 1236.... Tohatsu 6hp 4 Stroke, Tiller, Rope Start......\$1,465.00 2 Seat Mounts @ 37.99......\$75.98 2 Swivels @ 9.99......\$19.98 RLUMACRAFT **STOCK NO. #148 Total Package** \$3,237.92 15' Alumacraft 1542 Sport SC......\$2,268.98 2 Swivels @ 9.99......\$19.98 Tohatsu 20hp 4 Stroke, Remote, Electric Start, Power Tilt......\$3,719.00 Running Light Kit\$99.99 Load Rite 16F1200AKWT Deluxe Galv. Trailer.... \$1,099.00 2 Seat Mounts @ 37.99 \$65.98 Rigging......\$300.00 RLUMRGRAFT **STOCK NO. #149 Total Package** \$7,865.87 *Trailer includes drive on guides & Tongue Jack not shown 16' Alumacraft 1648 NCS 21"\$2,299.00 Yamaha 25 LWHC 4 Stroke Tiller-Elec. Long Shaft......\$3,999.00 Load Rite 16F1200AKWT Deluxe Galv. Trailer \$1.099.00 Includes: 6 Gal. Tank/Hose/Alum. Prop **Options Include:** Deluxe Running Light Kit......\$99.99 One B&M 3300 Padded Seat \$59.99 One Swivel-Eze Rear Seat Mount...\$35.98 Flounder Gigger Special One Swivel\$9.99 Bilge Pump Kit\$48.99 **STOCK NO. #150 Total Package** \$**7,929.9**1 *Shown with optional flounder lights

^{*} Customer Notice: Boat, Motor, Trailer Prices on this page are figured with Package Motor Prices from Pages 12-13.

^{*} Deluxe trailer includes drive on guides and tongue jack.

A.K.'S TOP CHOICE PACKAGES

16' Alumacraft MV1648 NCS Sport SC 21" T......\$3,128.98 Yamaha 25 LC Four-Stroke Remote Electric Long Shaft, Options Include:

Load Rite 16F1200AKWT Deluxe Galvanized Trailer ... \$1,099.00 Includes Aluminum Floor Rigging......\$350.00

Includes: 6 Gal. Tank/Hose/Alum. Prop

Windshield \$79.99 Fuel Water Separator Filter.....\$75.00



STOCK NO. #151 Total Package \$10,056.89

16' Lowe Big Jon MV Sport SC 21" T......\$3,068.98

Load Rite 16F1200AKWT Deluxe Galvanized Trailer \$1.099.00



Options Include:

Deluxe Running Light Kit......\$99.99 Two B&M 3300 Padded Seats @ \$59.99\$119.98 Two Slider Rails @ \$26.99.....\$49.98 Two Seat Bases @ \$16.99\$29.98 Two Swivels @ \$9.99...... \$17.98 Rigaina.....\$350.00 Battery & Box\$109.98 Includes: 6 Gal. Tank/Hose/Alum. Prop Total Towing Weight Approx. 850lbs

16' Alweld 1652 LA AW......\$3,599.00

Tohatsu F30 HP Four-Stroke Electric Start, Tiller. Load Rite 16170076AKWT Deluxe Galvanized Trailer. \$1,479.00 Deluxe Running Light Kit......\$99.99

Rigging......\$150.00 Includes: 6 Gal. Tank/Hose/Fuel & Water Sep./Alum. Prop



STOCK NO. #153 Total Package

\$10,439.95

Customer Notice: Boat, Motor, Trailer Prices on this page are figured with Package Motor Prices from Pages 12-13.

^{*} Deluxe trailer includes drive on guides and tongue jack.



Marsh Boat Standard Features: Switch Panel and Tachometer, Running Lights, Trolling Motor mount & wiring, Pedestal Seat Bases, Floor with Spray in Liner, Automatic Bilge Pump, Transducer Bracket.

Backwater Boat Standard Features: Switch Panel and Tachometer, Running Lights, Trolling Motor mount & wiring, Pedestal Seat Bases, Floor with Spray in Liner, Extended Deck with Locking Storage, 2 Tone Paint (Brown Ext. Tan Int.)

Standard SC Models include Smaller Side Consoles with Steering. Pro Side Consoles include Steering system and Windshield. Center Consoles include Steering system, Windshield, wnd Grab Rail.

Options:

Live-Well \$300.00; Flotation Pods (48"-52") \$400.00, (56"-60") \$500.00; Tunnel (48"-52") \$300.00, (56"-60") \$400.00; Classic Paint Upgrade (48"-52") \$300.00, (56"-60") \$500.00; Camo Hull (Exterior Only) (48"-52") \$350.00, (56"-60") \$450.00; Full Camo (48"-52") \$700.00, (56"-60") \$900.00; Rod Box \$450.00; 14" Deck Ext. w/Locking Storage \$300.00; 24" Deck Ext. w/Locking Storage \$500.00.

Stock no.	Make	Model	Length	Beam	Width	Bottom Gauge	Side Ht	Transom Ht	Seats (Incl. Deck)	Max H.P.	Flat or Mod V	Pers Cap	Boat Wt	Capacity	Live Well	Steering Console	AK's Discount Price
154	Alweld	1648 VV Marsh Std SC	16′	67"	48"	.100AW	20"	20"	2	40	Mod V	3	420	880	NO	Side	\$5,149.00
155	Alweld	1652 Flat Marsh Pro SC	16′	72"	52"	.100AW	22"	20"	2	50	Flat	3	430	960	NO	Side	\$5,849.00
156	Alweld	1652 Flat Marsh CC	16′	72"	52"	.100AW	22"	20"	2	50	Flat	4	430	960	NO	Center	\$5,849.00
157	Alweld	1652 Flat Marsh CC LW	16′	72"	52"	.100AW	22"	20"	2	50	Flat	4	445	960	YES	Center	\$6,199.00
158	Alweld	1652 VV Marsh Std SC	16′	72"	52"	.100AW	22"	20"	2	50	Mod V	4	430	960	NO	Side	\$5,699.00
159	Alweld	1652 VV Marsh Pro SC	16′	72"	52"	.100AW	22"	20"	2	50	Mod V	4	430	960	NO	Side	\$5,999.00
160	Alweld	1652 VV Marsh Pro SC LW	16′	72"	52"	.100AW	22"	20"	2	50	Mod V	4	445	960	YES	Side	\$6,399.00
161	Alweld	1652 VV Marsh Pro SC LW Rod Box	16′	72"	52"	.100AW	22"	20"	2	50	Mod V	4	445	960	YES	Side	\$6,899.00
162	Alweld	1652 VV Marsh CC	16′	72"	52"	.100AW	22"	20"	2	50	Mod V	4	430	960	NO	Center	\$5,999.00
163	Alweld	1652 VV Marsh CC LW	16′	72"	52"	.100AW	22"	20"	2	50	Mod V	4	430	960	YES	Center	\$6,399.00
164		1652 VV Marsh CC LW tunnel w/pods	16′	72"	52"	.100AW	22"	20"	2	50	Mod V	4	430	960	YES	Center	\$7,199.00
165	Alweld	1652 VV Marsh CC LW leaning post	16′	72"	52"	.100AW	22"	20"	2	50	Mod V	4	430	960	YES	Center	\$6,949.00
166	Alweld	1756 Flat Marsh CC	17′	76"	56"	.100AW	22"	20"	2	70	Flat	4	500	800	NO	Center	\$6,599.00
167	Alweld	1756 Flat Marsh CC LW	17′	76"	56"	.100AW	22"	20"	2	70	Flat	4	500	800	YES	Center	\$6,949.00
168	Alweld	1756 VV Marsh Std SC	17'	76"	56"	.100AW	22"	20"	2	70	Mod V	4	515	800	NO	Side	\$6,549.00
169	Alweld	1756 VV Marsh Pro SC	17′	76"	56"	.100AW	22"	20"	2	70	Mod V	4	500	800	NO	Side	\$6,949.00
170	Alweld	1756 VV Marsh Pro SC LW	17′	76"	56"	.100AW	22"	20"	2	70	Mod V	4	500	800	YES	Side	\$7,249.00
171	Alweld	1756 VV Marsh Pro SC LW rod box	17′	76"	56"	.100AW	22"	20"	2	70	Mod V	4	515	800	YES	Side	\$7,849.00
172	Alweld	1756 VV Marsh CC	17′	76"	56"	.100AW	22"	20"	2	70	Mod V	4	515	800	NO	Center	\$6,949.00
173	Alweld	1756 VV Marsh CC LW	17′	76"	56"	.100AW	22"	20"	2	70	Mod V	4	500	800	YES	Center	\$7,299.00
174		1756 VV Marsh CC LW tunnel w/pods	17′	76"	56"	.100AW	22"	20"	2	70	Mod V	4	515	800	YES	Center	\$8,099.00
175	Alweld	1756 VV Marsh CC LW leaning post	17′	76"	56"	.100AW	22"	20"	2	70	Mod V	4	515	800	YES	Center	\$7,849.00
176	Alweld	1856 Flat Marsh CC	18′	76"	56"	.100AW	22"	20"	2	90	Flat	4	515	1100	NO	Center	\$6,999.00
177	Alweld	1856 VV Marsh Pro SC	18′	76"	56"	.100AW	22"	20"	2	90	Mod V	4	550	1100	NO	Side	\$7,349.00
178	Alweld	1856 VV Marsh Pro SC LW	18′	76"	56"	.100AW	22"	20"	2	90	Mod V	4	550	1100	YES	Side	\$7,699.00
179	Alweld	1856 VV Marsh CC	18′	76"	56"	.100AW	22"	20"	2	90	Mod V	4	550	1100	NO	Center	\$7,349.00
180	Alweld	1856 VV Marsh CC LW	18′	76"	56"	.100AW	22"	20"	2	90	Mod V	4	550	1100	YES	Center	\$7,699.00
181	Alweld	1856 VV Marsh CC LW leaning post	18′	76"	56"	.100AW	22"	20"	2	90	Mod V	4	550	1100	YES	Center	\$8,299.00
182	Alweld	1652 Flat Backwater CC	16′	72"	52"	.100AW	22"	20"	2	50	Flat	4	430	960	NO	Center	\$6,299.00
183	Alweld	1652 Flat Backwater CC LW	16′	72"	52"	.100AW	22"	20"	2	50	Flat	4	445	960	YES	Center	\$6,699.00
184		1652 Flat Backwater CC tunnel w/pods	16'	72"	52"	.100AW	22"	20"	2	50	Flat	4	445	960	NO	Center	\$7,099.00
185	Alweld	1652 VV Backwater Pro SC	16′	72"	52"	100AW	22"	20"	2	50	Mod V	4	430	960	NO	Side	\$6,499.00
186	Alweld	1652 VV Backwater Pro SC LW	16'	72"	52"	.100AW	22"	20"	2	50	Mod V	4	430	960	YES	Side	\$6,849.00
187 188	Alweld Alweld	1652 VV Backwater CC 1652 VV Backwater CC LW	16' 16'	72" 72"	52" 52"	.100AW	22" 22"	20" 20"	2	50 50	Mod V Mod V	4	430 445	960 960	NO YES	Center	\$6,499.00
189	Alweld	1756 Flat Backwater CC	17'	76"	56"	.100AW	22"	20"	2	70		4	500	800	NO NO	Center	\$6,849.00 \$7,099.00
190	Alweld	1756 Flat Backwater CC LW	17'	76"	56"	.100AW	22"	20"	2	70	Flat Flat	4	515	800	YES	Center Center	\$7,099.00
190		1756 Flat Backwater CC tunnel w/pods	17'	76"	56"	.100AW	22"	20"	2	70	Flat	4	515	800	NO NO	Center	\$7,899.00
191	Alweld	1756 VV Backwater Pro SC	17'	76"	56"	.100AVV	22"	20"	2	70	Mod V	4	500	800	NO	Side	\$7,399.00
193	Alweld	1756 VV Backwater Pro SC LW	17'	76"	56"	.100AVV	22"	20"	2	70	Mod V	4	515	800	YES	Side	\$7,799.00
194	Alweld	1756 VV Backwater CC	17'	76"	56"	.100AVV	22"	20"	2	70	Mod V	4	500	800	NO	Center	\$7,399.00
195	Alweld	1756 VV Backwater CC LW	17'	76"	56"	.100AVV	22"	20"	2	70	Mod V	4	515	800	YES	Center	\$7,799.00
196	Alweld	1756 VV Backwater CC tunnel w/pods	17'	76"	56"	.100AVV	22"	20"	2	70	Mod V	4	515	800	NO	Center	\$8,199.00
197		1756 W Backwater CC LW tunnel w/pods	17'	76"	56"	.100AVV	22"	20"	2	70	Mod V	4	515	800	YES	Center	\$8,549.00
198		1756 VV Backwater CC LW leaning post	17'	76"	56"	.100AW	22"	20"	2	70	Mod V	4	515	800	YES	Center	\$8,299.00
199	Alweld	1856 VV Backwater Pro SC	18'	76"	56"	.100AW	22"	20"	2	90	Mod V	4	550	1100	NO	Side	\$7,799.00
200	Alweld	1856 VV Backwater CC	18'	76"	56"	.100AW	22"	20"	2	90	Mod V	4	500	1100	NO	Center	\$7,799.00
201	Alweld	1856 VV Backwater CC LW	18'	76"	56"	.100AW	22"	20"	2	90	Mod V	4	550	1100	YES	Center	\$8,199.00
202	Alweld	1860 Flat CC LW	18'	82"	60"	.100AW	24"	20"	2	90	Flat	4	735	1100	YES	Center	\$8,399.00
203	Alweld	1860 VV CC LW bow storage	18'	82"	60"	.100AW	24"	20"	2	90	Mod V	4	935	1100	YES	Center	\$9,099.00
204		1860 VV Pro SC Camo LW bow Storage	18′	82"	60"	.100AW	24"	20"	2	90	Mod V	4	735	1100	YES	Center	\$9,999.00
205		860 VV CC LW bow storage, Pods, Full Camo	18′	82"	60"	.100AW	24"	20"	2	90	Mod V	4	735	1100	YES	Center	\$10,149.00



AK Has The Largest Selection of Alweld Boats In The USA






















AK Has The Largest Selection of Alweld Boats In The USA













































Shown in Package #207

ALWELD 1756 FLAT MARSH CC

Stock No. #206

ALWELD 1652 FLAT MARSH CC.... \$5,849.00

Yamaha F40 LA, 4 Stroke, Remote Elec, Long Shaft,

Power Trim & Tilt Motor	\$6,699.00
Load Rite 16170076AKWT Deluxe Galv. Trailer	\$1,479.00
Rigging	\$250.00
Battery & Tray	\$113.98
Tie Down Strap	\$26.99
Fuel/Water Separator Installed	\$75.00
Binnacle mount up charge	\$200.00

^{*} Includes: 6 Gal Tank/Hose/Alum Prop

AK's Price: \$14,692.97

Stock No. #207

ALWELD 1756 FLAT MARSH CC.... \$6,599.00

Yamaha F50 LB, 4 Stroke, Remote Elec, Long Shaft,

Power Trim & Tilt Motor	. \$7,299.00
Load Rite 18150076AKWT Deluxe Galv. Trailer	. \$1,579.00
Rigging	\$250.00
Battery & Tray	\$113.98
Tie Down Strap	\$26.99
Fuel/Water Separator Installed	\$75.00
Binnacle mount up charge	\$200.00

^{*} Includes: 6 Gal Tank/Hose/Alum Prop

AK's Price: \$16,142.97



ALWELD 1652 VV Marsh CC.....\$5,999.00 Yamaha F25 LC, 4 Stroke, Remote Elec, Long Shaft,

* Includes: 6 Gal Tank/Hose/Alum Prop

AK's Price: \$12,992.97

*Boat shown with two optional pedestal base's on AFT deck.



Stock No. #209

Stock No. #208

ALWELD 1652 VV Marsh Pro SC......\$5,999.00

Yamaha F40 LA, 4 Stroke, Remote Elec, Long Shaft,

* Includes: 6 Gal Tank/Hose/Alum Prop

AK's Price: \$15,251.90



Stock No. #210

ALWELD 1652 VV Marsh Pro SC W/Live Well ...\$6,399.00

Yamaha F40 LA, 4 Stroke, Remote Elec, Long Shaft,

* Includes: 6 Gal Tank/Hose/Alum Prop

AK's Price: \$15,651.90





Stock No. #211

ALWELD 1756 VV Marsh PRO SC w/ LIVE Well..........\$7,249.00

 Camo Bench Seat, 2 Camo Seats, Poles/Spiders
 \$1,379.00

 Rigging
 \$275.00

 Battery & Tray
 \$113.98

 Tie Down Strap
 \$26.99

* Includes: 6 Gal Tank/Hose/Alum Prop



AK's Price: \$16,366.90

Stock No. #212

ALWELD 1756 VV Marsh Pro SC w/ LIVE Well & Rod Box........... \$7,849.00

Yamaha F50 LB 4 Stroke Remote Elec, Long Shaft

* Includes: 6 Gal Tank/Hose/Alum Prop



AK's Price: \$17,801.90

Stock No. #213

ALWELD 1756 VV Marsh CC w/ LIVE Well\$7,299.00

Yamaha F50 LB 4 Stroke Remote Elec, Long Shaft

Binnacle mount up charge.....\$200.00

*Priced with optional seats

* Includes: 6 Gal Tank/Hose/Alum Prop



AK's Price: \$17,106.91



Stock No. #214

ALWELD 1	856 VV Marsh	Pro SC	w/Live Well	\$7,699.00
-----------------	--------------	---------------	-------------	------------



AK's Price: \$18,951.90

Stock No. #215

ALWELD 1856 VV Marsh Pro SC w/ LIVE Well & Rod Box..\$8,149.00

Yamaha F70 LA 4 Stroke Remote Elec, Long Shaft



AK's Price: \$19,401.90

Stock No. #216

ALWELD 1856 VV Marsh CC w/ LIVE Well\$7,699.00

Yamaha F70 LA 4 Stroke Remote Elec, Long Shaft

 Power Trim & Tilt Motor.
 \$8,599.00

 Load Rite 18150076AKWT Deluxe Galv. Trailer.
 \$1,579.00

 2 Fold Down Camo Seats (@\$99.99) 2Poles/Spiders
 \$263.94

 Rigging.
 \$250.00

 Battery & Tray.
 \$113.98

 Tie Down Strap.
 \$26.99

 Fuel/Water Separator Installed
 \$75.00

 Binnacle mount up charge.
 \$200.00



AK's Price: \$18,806.91

^{*} Includes: 6 Gal Tank/Hose/Alum Prop

^{*} Includes: 6 Gal Tank/Hose/Alum Prop

^{*} Includes: 6 Gal Tank/Hose/Alum Prop



Stock No. #217

* Includes: 6 Gal Tank/Hose/Alum Prop



AK's Price: \$15,342.97

Stock No. #218

ALWELD 1756 VV BACKWATER CC...... \$7,399.00

 Load Rite 18150076AKWT Deluxe Galv. Trailer.
 \$1579.00

 2 Fold Down Camo Seats (@\$99.99) 2Poles/Spiders
 \$263.94

 Rigging.
 \$250.00

 Battery & Tray.
 \$113.98

 Tie Down Strap.
 \$26.99

 Fuel/Water Separator Installed
 \$75.00

 Binnacle mount up charge
 \$200.00

* Includes: 6 Gal Tank/Hose/Alum Prop



AK's Price: \$17,206.91

Stock No. #219

ALWELD 1856 VV MARSH CC w/LIVE WELL, CAMO EXT...... \$8,049.00

Yamaha 70 LB 4 Stroke Remote Elec, Long Shaft

* Includes: 6 Gal Tank/Hose/Alum Prop



AK's Price: \$19,216.91



Stock No. #220

ALWELD 1860 VV MARSH CC W/LIVE WELL CAMO \$10,849.00

Yamaha 90 LB 4 Stroke Remote Elec, Long Shaft

\$9,499.00
\$1,579.00
\$263.94
\$99.00
\$250.00
\$113.98
\$26.99
\$75.00
\$200.00



AK's Price: \$22,955.91

Stock No. #221

ALWELD 1960 VVCC MXL CENTER CONSOLE W/2 LIVE WELLS \$10,499.00

Yamaha 90 LB 4 Stroke Remote Elec, Long Shaft

Power Trim & Tilt Motor	\$9,499.00
Load Rite LR-AS213100102TSS Alum I-Beam Traile	er\$2,299.00
Rigging	\$250.00
Battery & Tray	\$113.98
Tie Down Strap	\$26.99
Fuel/Water Separator Installed	\$75.00
Binnacle mount up charge	\$200.00

^{*} Includes: Pods, Built-in16 Gal Alum Tank, Hydraulic Steering



AK's Price: \$22,962.97

Stock No. #222

ALWELD 1960 VVDC MXL SIDE DUAL CONSOLE W/2 LIVE WELLS ... \$11,499.00

Yamaha 90 LB 4 Stroke Remote Flec. Long Shaft

ramana 70 LB 4 Shoke Kemole Liec, Long Shan	
Power Trim & Tilt Motor	.\$9,499.00
Load Rite LR-AS213100102TSS Alum I-Beam Trailer	.\$2,299.00
Rigging	\$250.00
Battery & Tray	\$113.98
Tie Down Strap	\$26.99
Fuel/Water Separator Installed	\$75.00
Binnacle mount up charge	\$200.00

* Includes: Two Seats, Seat Pads, Built-in 16 Gal Alum Tank, Hydraulic Steering

Dual Windshield, Rod Box



AK's Price: \$23,962.97

Prices shown in effect at time of Publication. Check website or call for current pricing.



Some Xpress boats priced with upgraded options.



Stock No. #223
Xpress XP180 SC
Package Price Only
\$21,999.00
Package with VF90 LA SHO
Upgrade \$23,499.00

Xpress XP180SC Camo/Liner

Yamaha F70 HP Four-Stroke T&T Back Track Custom Aluminum Trailer with Slicks 2 Batteries

Humminbird Helix 5 GPS Minn Kota Edge 55 Foot Control Fuel & Water Separator Tie Down Straps Bench Seat Upgrade

Boat Specifications	. XP180
Length	18′
Bottom	60"
Beam	86"
Sides	24"
Transom Height	21"
Fuel Tank Capacity	18 gal.
Approx. Weight	1045 lb.
Max Wt./Per/Mo/Gr	1300 lb.
Total Wt. Per Cap	1/564 lb.
Alum 5052 Gauge	0.100
Max HP	90
Overall Pkg. Length*	23′6″

Stock No. #224
Xpress XP18 CC
Package Price Only
\$21,999.00
Package with VF90 LA SHO
Upgrade \$23,499.00

Xpress XP18CC Camo/Liner

Yamaha F70 HP Four-Stroke T&T Back Track Custom Aluminum Trailer with Slicks 2 Batteries Humminbird Helix 5 GPS

Minn Kota Riptide 55 Hand Control Fuel & Water Separator Tie Down Straps

Includes optional leaning post

Boat Specifications	XP18CC
Length	18′
Bottom	60"
Beam	86"
Sides	24"
Transom Height	21"
Fuel Tank Capacity	18 gal.
Approx. Weight	
Max Wt./Per/Mo/Gr	
Total Wt. Per Cap	4/564 lb.
Alum 5052 Gauge	
Max HP	
Overall Pkg. Length*	



FEATURES

2 Fold Down Fishing Seats with 13" Extensions 8 Gauge Trolling Motor Harness Aerated Livewell in Rear Deck Bilge Pump Fiberglass Console & Tinted Windshield Lockable Front Deck Storage ockable Side Rod Box (Side consoles) Running Lights Speed, Tach and Fuel Gauges Fold Down Driver & Passenger Seats with Storage Box (side consoles)

Hydro-Dynamic Hull Xpress Camo Paint with Xtreme Coat Liner All Welded Construction Longitudinal Rib Construction Unibody Injected Foam construction

Stock No. #225 Xpress H18 SC Package Price Only \$23,499.00

Xpress H18 SC Camo with Spray in Liner

Yamaha VF90 SHO Four-Stroke T&T

Back Track Custom Aluminum Trailer with Slicks 3 Batteries

Humminbird Helix 5 GPS

Minn Kota Riptide 70 Hand Control

Fuel & Water Separator

Tie down Straps

Rigging

SST PROP Upgrade \$200.00

Boat Specifications	H18
Length	18′
Bottom	67"
Beam	95″
Sides	22″
Transom Height	22″
Fuel Tank Capacity	30 gal.
Approx. Weight	1,187 lb.
Max Wt./Per/Mo/Gr	
Total Wt. Per Cap	4/564 lb.
Alum 5052 Gauge	0.100
Max HP	115-150
Overall Pkg. Length*	23′2″

Hyper-Lift® Hull

Xpress Camo Paint and Xtreme Coat Liner
All Welded Construction
Longitudinal Rib Construction
Unibody Injected Foam construction
2 Fold Down Fishing Seats with 13" Extensions
Xpress Coat under Lids and in Seat Box
Front Deck Lockable Storage Boxes
8 Gauge Trolling Motor Harness
Aerated Livewell in Rear Deck

STANDARD FEATURES

Bilge Pump
Xpress Duck Boat Graphics
SeaDek Step Pad on Bow
Fold Down Driver & Passenger Seats with Storage Box
Lockable Side Rod Boxes
Speed, Tach and Fuel Gauges
Fiberglass Console & Tinted Windshield
Back Track Single Axle Aluminum Trailer
Bench Seat Upgrade

SST PROP
Upgrade
\$200.00

Prices shown in effect at time of Publication. Check website or call for current pricing.



Some Xpress boats priced with upgraded options.



Stock No. #226 Xpress XP200 SC Package Price Only \$26,499.00

Xpress XP200 SC Camo/Liner

Yamaha VF115 SHO Four-Stroke T&T Back Track Custom Aluminum Trailer with Slicks 3 Batteries Humminbird Helix 5 GPS Minn Kota Riptide 70 Foot Control Fuel & Water Separator Tie Down Straps

Boat Specifications	XP200
Length	20.3′
Bottom	67"
Beam	95"
Sides	24"
Transom Height	22"
Fuel Tank Capacity	
Approx. Weight	1261 lb.
Max Wt./Per/Mo/Gr	1900 lb.
Total Wt. Per Cap	8/1128 lb.
Alum 5052 Gauge	0.100
Max HP	115-150**
Overall Pkg. Length*	25"

Stock No. #227

Xpress XP20 CC

Problems Price Only

Package Price Only \$27,199.00

Tie Down Straps Leaning Post

Xpress XP20 CC Camo/Liner

Yamaha VF115 SHO Four-Stroke T&T Back Track Custom Aluminum Trailer with Slicks 3 Batteries Humminbird Helix 5 GPS Minn Kota Riptide 70 Hand Control Fuel & Water Separator

Boat Specifications	XP20CC
Length	20.3′
Bottom	67"
Beam	95"
Sides	24"
Transom Height	22"
Fuel Tank Capacity	18 gal.
Approx. Weight	1261 lb.
Max Wt./Per/Mo/Gr	1900 lb.
Total Wt. Per Cap	8/1128 lb.
Alum 5052 Gauge	0.100
Max HP	115-150**
Overall Pkg. Length*	25"



FEATURES

8 Gauge Trolling Motor Harness Aerated Livewell in Rear Deck Bilge Pump Fiberglass Console & Tinted Windshield Lockable Front Deck Storage Lockable Side Rod Box (Side consoles)
Running Lights
Speed, Tach and Fuel Gauges
Fold Down Driver & Passenger Seats with Storage Box
(side consoles)

Bay hyper-lift series

Stock No. #228

Hydro-Dynamic Hull

All Welded Construction

Longitudinal Rib Construction

Xpress Camo Paint with Xtreme Coat Liner

Unibody Injected Foam construction 2 Fold Down Fishing Seats with 13" Extensions

Xpress H20BAY Camo with Liner with Yamaha VF115 SHO Four Stroke T&T with Stainless Steel Prop.

Back Track Custom Aluminum Trailer with bunk slicks Package Price Only \$29,499.00

Boat Specifications	Н20В
Length	
Bottom	67"
Beam	95"
Sides	24"
Transom Height	22"
Fuel Tank Capacity	30 gal.
Approx. Weight	1436 lb.
Max Wt./Per/Mo/Gr	1900 lb.
Total Wt. Per Cap	8/1128 lb.
Alum 5052 Gauge	0.125
Max HP	115-150**
Overall Pkg. Length* with Bunk Slicks	25′

Hyper-Lift" Hull
All Welded Construction
Longitudinal Rib Construction
Unibody Injected Foam construction
Fold Down Fishing Seats with 13" Extensions
2 Built-in Lockable Rod Boxes
8 Gauge Trolling Motor Harness



Aluminum Leaning Post with Cushion and Foot Rest Aerated Livewell in Rear Deck Minn Kota Riptide 70 Hand Control Humminbird Helix 5 GPS

Running Lights
Speed, Tach and Fuel Gauges
2 Rear Deck Jump Seats

2 Rear Deck Jump Seats Fiberglass Center Console with Baitwell & Fold Down Grabrail Windshield Aluminum Rims and Radial Tires 3 Botteries Fuel & Water Separator Tie Down Straps

Two Bank Battery Charger option included A.K. Upgrades Trolling Motors to 70 lb Thrust On All Xpress 20' Boats

Prices shown in effect at time of Publication. Check website or call for current pricing.



Some Xpress boats priced with upgraded options.

hyper-lift series

Stock No. #232

Xpress H20BAY Gulf Sand with Liner with Yamaha VF115 SHO Four Stroke T&T with Stainless Steel Prop. **Back Track Custom Aluminum Trailer with bunk slicks** Package Price Only \$32,399.00

Boat Specifications	Н20В
Length	20′3″
Bottom	67"
Beam	95″
Sides	24"
Transom Height	22″
Fuel Tank Capacity	30 gal.
Approx. Weight	
Max Wt./Per/Mo/Gr	1900 lb.
Total Wt. Per Cap	8/1128 lb.
Alum 5052 Gauge	0.125
Max HP	115-150**
Overall Pkg. Length*	25′
with Bunk Slicks	

Hyper-Lift" Hull All Welded Construction Longitudinal Rib Construction Unibody Injected Foam construction Fold Down Fishing Seats with 13" Extensions 2 Built-in Lockable Rod Boxes 8 Gauge Trolling Motor Harness Aluminum Leaning Post with Cushion and Foot Rest Includes: Redfish Package 2 Tone Paint Minn Kota Riptide 80 I-Pilot Humminbird Helix 5 GPS Trim on the bow Aluminum Rims and Radial Tires

Includes: Xtreme Bay Stainless Package Stainless Steel cup holder on console Stainless Steel steering wheel 6 stainless steel cleats

Stainless Steel leaning post with back and front rest





FEATURES

Aerated Livewell in Rear Deck Minn Kota Riptide 80 I-Pilot Humminbird Helix 5 GPS Running Lights
Speed, Tach and Fuel Gauges
2 Rear Deck Jump Seats
Fiberglass Center Console with Baitwell & Fold Down Grabrail

Windshield Aluminum Rims and Radial Tires 3 Batteries Fuel & Water Separator Tie Down Straps Two Bank Battery Charger option included

A.K. Upgrades Trolling Motors to 70 lb Thrust On All Xpress 20' Boats

hyper-lift series

Stock No. #230, 2 Tone Blue/Gulf Sand Stock No. #231, 2 Tone Charcoal/Gulf Sand

Xpress H20BAY

with Yamaha VF115 SHO Four Stroke T&T with Stainless Steel Prop.

Back Track Custom Aluminum Trailer with bunk slicks Package Price Only \$32,399.00

Boat Specifications	Н20В
Length	20′3″
Bottom	67"
Beam	95"
Sides	24"
Transom Height	22"
Fuel Tank Capacity	30 gal.
Approx. Weight	1436 lb.
Max Wt./Per/Mo/Gr	1900 lb.
Total Wt. Per Cap	8/1128 lb.
Alum 5052 Gauge	0.125
Max HP	115-150**
Overall Pkg. Length*	25′
with Bunk Slicks	

Hyper-Lift" Hull All Welded Construction Longitudinal Rib Construction Unibody Injected Foam construction Fold Down Fishing Seats with 13" Extensions 2 Built-in Lockable Rod Boxes 8 Gauge Trolling Motor Harness Aerated Livewell in Rear Deck

Includes: Redfish Package

2 Tone Paint Minn Kota Riptide 80 I-Pilot Humminbird Helix 5 GPS Trim on the bow Aluminum Rims and Radial Tires

Includes: Xtreme Bay Stainless Package

Stainless Steel cup holder on console Stainless Steel steering wheel 6 stainless steel cleats Stainless steel leaning post with back and front rest





Running Lights Speed, Tach and Fuel Gauges 2 Rear Deck Jump Seats
Fiberglass Center Console with Baitwell & Fold Down Grabrail Windshield Two Bank Battery Charger option included



Prices shown in effect at time of Publication. Check website or call for current pricing.



Some Xpress boats priced with upgraded options.

hyper-lift series

Stock No. #233, Bahama Blue & White **Xpress H20BAY** with Yamaha VF115 SHO Four Stroke T&T

with Stainless Steel Prop. **Back Track Custom Aluminum Trailer with bunk slicks** Package Price Only \$32,899.00

Boat Specifications	H20B
Length	20′3″
Bottom	67"
Beam	95"
Sides	24"
Transom Height	22"
Fuel Tank Capacity	30 gal.
Approx. Weight	1436 lb.
Max Wt./Per/Mo/Gr	1900 lb.
Total Wt. Per Cap	8/1128 lb.
Alum 5052 Gauge	0.125
Max HP	115-150**
Overall Pkg. Length*	25′
with Bunk Slicks	



Includes: Redfish Package 2 Tone Paint Minn Kota Riptide 80 I-Pilot Humminbird Helix 5 GPS

Trim on the bow Aluminum Rims and Radial Tires

FEATURES

Hyper-Lift" Hull All Welded Construction Longitudinal Rib Construction Unibody Injected Foam construction Fold Down Fishing Seats with 13" Extensions

2 Built-in Lockable Rod Boxes 8 Gauge Trolling Motor Harness Aerated Livewell in Rear Deck Running Lights Speed, Tach and Fuel Gauges

2 Rear Deck Jump Seats Fiberglass Center Console with Baitwell & Fold Down Grabrail Windshield Two Bank Battery Charger option included

Includes: Xtreme Bay Stainless

Includes: Xtreme Bay Stainless Package Stainless Steel cup holder on console Stainless Steel steering wheel 6 stainless steel cleats Stainless Steel leaning post with back and features.

and front rest

A.K. Upgrades Trolling Motors to 70 lb Thrust On All Xpress 20' Boats

hyper-lift series

Stock No. #232, 2 Tone Blue/Silver

Xpress H20BAY

with Yamaha VF115 SHO Four Stroke T&T

with Stainless Steel Prop.

Back Track Custom Aluminum Trailer with bunk slicks Package Price Only \$32,899.00

Boat Specifications	Н20В
Length	20′3″
Bottom	67"
Beam	95"
Sides	24"
Transom Height	22"
Fuel Tank Capacity	30 gal.
Approx. Weight	1436 lb.
Max Wt./Per/Mo/Gr	1900 lb.
Total Wt. Per Cap	8/1128 lb.
Alum 5052 Gauge	0.125
Max HP	115-150**
Overall Pkg. Length*	25′
with Bunk Slicks	

Hyper-Lift" Hull All Welded Construction Longitudinal Rib Construction Unibody Injected Foam construction Fold Down Fishing Seats with 13" Extensions



2 Built-in Lockable Rod Boxes 8 Gauge Trolling Motor Harness Aerated Livewell in Rear Deck Running Lights Speed, Tach and Fuel Gauges 2 Rear Deck Jump Seats

Fold Down Grabrail Windshield

Includes: Redfish Package 2 Tone Paint upgrade Minn Kota Riptide 80 I-Pilot Humminbird Helix 5 GPS

Trim on the bow Aluminum Rims and Radial Tires

Fiberglass Center Console with Baitwell & Two Bank Battery Charger option included

A.K. Upgrades Trolling Motors to 70 lb Thrust On All Xpress 20' Boats

Prices shown in effect at time of Publication. Check website or call for current pricing.



Some Xpress boats priced with upgraded options.

Stock No. #234

Xpress HD16 DBX

Camoflauge 16' Tiller All Welded Boat with Spray in Liner

Yamaha 40 Leha HP Four-Stroke Electric Start EFI, Long Shaft,

Back Track Custom Aluminum Trailer Battery & Box

Tie Down Straps

* Includes 6 Gal. Tank/Hose/Alum Prop

FEATURES

Hydro-Dynamic Hull Xpress Camo Paint with Xtreme Coat Liner All Welded Construction Longitudinal Rib Construction Unibody Injected Foam construction **Full Aluminum Floor** Lowered Front Deck with Lockable Storage Enclosed Rear Deck **Xpress Duck Boat Accessory Rail** Running Lights 8 ga. Troll Motor Wiring Welded on Center Keel

Xpress Jon Boat Graphics

AK's Price: \$13,499.00

Stock No. #235

Xpress HD16 DB

Camoflauge 16' Tiller All Welded Boat with Spray in Liner Yamaha 40 Leha HP Four-Stroke Electric

Start EFI, Long Shaft,

Back Track Custom Aluminum Trailer Battery & Box

Tie Down Straps

* Includes 6 Gal. Tank/Hose/Alum Prop

FEATURES

Hydro-Dynamic Hull Xpress Camo Paint with Xtreme Coat Liner All Welded Construction **Longitudinal Rib Construction** Unibody Injected Foam construction Livewell in Front Deck **Lowered Front Deck with Lockable Storage Enclosed Rear Deck Xpress Duck Boat Accessory Rail** 8 Gauge Trolling Motor Harness **Running Lights Bilge Pump** Welded on Center Keel **Xpress Jon Boat Graphics** 2 Camo Fold down seats



AK's Price: \$14,799.00



Stock No. #236

SeaArk MV2072 FX CC Tan \$12,999.00

Yamaha F115 4 Stroke T&T.....\$10,279.00 Load Rite LR-AS23100102TSS Alum I-Beam Trailer....\$2,299.00 2 Fold Down Camo Seats (@\$129.99) 2Poles/Spiders \$263.94 Rigging.....\$250.00 Tie Down Strap\$26.99

Fuel/Water Separator Installed\$75.00

Binnacle mount up charge.....\$200.00

* Includes: 12 Gal Tank/Hose/Alum Prop

BOAT SPECIFICATIONS		
Length20'1	" Max Wt./Per/Mo/Gr2300 lb.	
Bottom72	" Total Wt. Per Cap 11/1585 lb.	
Beam 95	" Alum 5052 Gauge 0.125	
Sides28	" Max HP 150	
Transom Height20	" Overall Pkg. Length* 25'	
Fuel Tank Capacity12 ga	l.	
Approx Weight 050 lb		

Standard Features

3* All-Welded Hull
Standard Paint
. 125 gauge Treadplate Floor
Oversized, Extruded Caprail
w/Accessory Track and Rub Rail
Bow Storage Box
Fiberglass Side Console
(9.5 Gallon Aerated Livewell or Center Console
[12 Gallon Aerated Livewell & Grab Rail)
Extra Wide Rear Bench Seat w/Storage
Anchor Locker

Courtesy Light Two (2) Stainless Steel Base Plates Trolling Motor Wiiring (6 Gauge) Navigation Lights Bilge Pump 12 Volt Accessory Outlet Battery Tray Floored Area for Battery & Fuel Tank Transducer Bracket Bow Titlt-Trim Switch

Options Included: Leaning Post. Rear Lid, Flotation Pods



Small Boats

Stock						
no.	Make	Model	Length	Width	Weight	Price
237	Creek Boat	M 80	8,	34"	36	\$489.00
238	Creek Boat	M 98	9′ 8"	35"	42	\$589.00
239	Creek Boat	M10 w/1 Padded Seat	10' 2"	36"	50	\$749.00
240	Creek Boat	M10 w/1 Seat, Motorguide	10' 2"	36"	50	\$1449.00
		54 lb. thrust digital motor				
241	Creek Boat	M11 w/1 Padded Seat	11' 1"	39"	70	\$879.00
242	Creek Boat	M11 w/1 Seat, Motorguide	11' 1"	39"	70	\$1579.00
		54 lb. thrust digital motor				
243	Creek Boat	M 12 w/2 Padded Seats	12′ 6″	40"	100	\$999.00
244	Creek Boat	M12 w/2 Seats, Motorguide	12′ 6″	40"	100	
		54 lb thrust digital motor	1	l		\$1699.00

CREEK BOATS

• These boats are lightweight plastic sneak-type boats

 M80 and M98 are primarily designed to be paddled and are very lightweight

 M10, M11 and M12 are designed to be steered with foot pedals and have livewells





Minn Kota Electric Motors

We stock five models of Endura Transom Mount Motors. We have four models of Endura Max Transom Mount Motors with built in maximizers and two Rip-Tide Bow Mount Models for salt water fishing. Standard features on all Minn Kota motors include weedless propellers, computer-designed motors with heavier wiring, high efficiency switches for one hand total control, extra tough transom brackets, and a two-year warranty.

4	Model	Mount	Control	Shaft Length	Speeds	Volts	Thrust	Price
_	Endura 30 C2	Transom	Hand	30"	5	12	30	\$119.99
77	Endura 40 C2	Transom	Hand	36"	5	12	40	\$118.99
	Endura 45 C2	Transom	Hand	36"	5	12	45	\$229.99
, L	Endura 50 C2	Transom	Hand	36"	5	12	50	\$249.99
7	Endura 55 C2	Transom	Hand	36"/42"	5	12	55	\$269.99

All Above Motors Feature Telescoping Handles

Minn Kota Max Motors with built-in maximizers that provide up to five times the normal battery life for increased usage

	Milli Rold Max Molors will bolli-in indximizers that provide up to live lines the normal ballery life for increased usage.							
	Model	Mount	Control	Shaft Length	Speeds	Volts	Thrust	Price
١	Endura MAX 40	Transom	Hand	36"	Variable	12	40	\$229.99
-	Endura MAX 45	Transom	Hand	36"	Variable	12	45	\$249.99
١	Endura MAX 50	Transom	Hand	36"	Variable	12	50	\$279.99
-	Endura MAX 55	Transom	Hand	36"/42"	Variable	12	55	\$309.99

Minn Kota Electric Motors Bow Mount Hand Control

Rip Tide RT55/SE (with Latch & door)	Bow	Hand	52"	Variable	12	55	\$719.00
Rip Tide RT 70 SE (with Latch & door)	Bow	Hand	52"	Variable	24	70	\$869.00

Minn Kota Electric Motors Bow Mount Foot Control

Edge 45	Bow	Foot	45"	5	12	45	\$429.99
Edge 55	Bow	Foot	45"	5	12	50	\$429.99
Edge 70	Bow	Foot	45"	5	24	70	\$569.99

SPECIAL PURCHASE-LIMITED QUANTITIES!

Minn Kota Factory Rebuilt Electric Motors • Factory Reconditioned-One Year Warranty

			,		1 0.0101 / 1101		
Model	Mount	Control	Shaft Length	Speeds	Volts	Thrust	Price
Endura 30	Transom	Hand	30"	5	12	30	\$99.99
Endura 40	Transom	Hand	36"	5	12	50	\$159.99
Endura 45	Transom	Hand	36"	5	12	55	\$174.99
Endura 50	Transom	Hand	36"/42"	5	12	50	\$189.99
Endura 55	Transom	Hand	36"/42"	5	12	55	\$209.99
Endura Max 40	Transom	Hand	36"	Variable	12	40	\$184.99
Endura Max 45	Transom	Hand	36"	Variable	12	45	\$204.99
Endura Max 50	Transom	Hand	36"	Variable	12	50	\$224.99



Deka Marine Batteries


We carry a complete line of Marine batteries.

These batteries come with a one year warranty and an adjustable 2nd year warranty. Below are the models we carry and their recommended usage

111030 00	These balleties come with a one year warrarily and all ballost and warrarily. Below are the models we carry and their recommended osage.						
Battery Name	Battery Type	Battery Weight Weight	Marine Cranking Amps @32°F	20HR Rate (AH)	Reserve Capacity @25 Amps	Recommended Usage	A.K.'s Discount Price
	71	weigili	, ,	()	- 1		
Deka	24 SM	43	800	125	115	Cranking battery for all outboards	\$99.99
						Dual Purpose/Start Battery for 25 hp or less/Deep	· ·
						Cycle for Electric motors with 24-43 lbs. of thrust	
Deka	24 DP	44	685	85	140	Deep Cycle for Electric motors with 36-50lbs. of thrust	\$104.99
Deka	27 TM	59	-	115	200	Deep Cycle for Electric motors with over 50lbs.	\$144.99
Deka	31 SM	66	-	130	225	of thrust	\$159.99

Minn Kota® Portable Charger

Designed to restore proper charge to trolling batteries faster without over-or undercharging. 3-stage charging (bulk, absorption & maintenance). LED display indicates power ON, charging, full charge & check connection. Low-line voltage compensation delivers true-rated output even when input volt age drops. Waterproof, shock- & vibration-resistant. Short circuit & reverse polarity protection prevents charger from operating if improperly connected to battery. For use with 12V/6-cell batteries (50-130 amp hour rating that are flooded/wet cell, maintenance-free or starved electrolyte only). FCC compliant. UL listed to marine standard 1236. Full 3-year warranty.

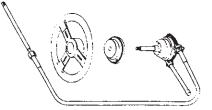




Steering Systems, and Storage Boxes

TELEFLEX/MORSE SAFE-T QUICK CONNECT (QC) STEERING SYSTEM

The Safe-T System is the OEM choice for safe, simple, reliable steering for boats up to 24 feet range. To enhance the simplicity of this design, Teleflex/Morse offers the Safe-T Quick Connect system. This system does not require tools to connect the cable to the helm, therefore reducing installation time up to 50%. Teleflex/Morse has also trapped the nut on the engine end which saves time chasing coupler nuts during engine installation. 8' through 20' cables available in stock.



APPLICATION:

- Boats up to 24 feet
- Steering wheels up to 16"
- Single Engines
- O/B Runabouts
- Bass Boats
- Pontoon boats
- Small cruisers

compare at \$269.99

A.K.'s Price **\$229.99** (with wheel)

Without Steering Wheel \$194.99

E34.	Glide Inc.
00	*New Model #840

Mechanical steering system designed so operator may be positioned in the front of boat. Rated for outboard engines not to exceed 70hp. SS rotating drum encased in nylon housing. SS mounting hardware



11 '

12'

13'

14'

15'

Sugg. Ret. \$379.99

A.K.'s Price \$319.99



Aluminum Pedestal

This heavy aluminum pedestal works well on many jon boats. It has one side open for storage.

It is 14" high and is heavily reinforced for seat mounting.

AK's Price \$84.99





Part# AK1 plate \$24.99

15" wide x 18" long

Alumacraft Side Livewell or Storage

Top 19" Long x 14" Wide x 11" High Bottom 12" Long x 14" Wide 5 gallon



Alumacraft Pedestal Box

Can be used as a pedestal box, storage box, or livewell. Box has a lockable hasp. Base of box 16" x 16", top of box 14" x 14", and 13" high.



AK's Price \$99.99

Alumacraft Side Storage or Livewell Box

Fits most boats for dry storage or can be developed into livewell. Angled to fit side of boat. Available in two models: Flat bottom or angled bottom for modified vee hull.

Storage Box

12" High 15" Wide 30" Long 15 gallon



AK's Price **\$249.99**

Alumacraft Side Mount Gun Box

Angled to fit the side of the boat. 60" Long, 12" Wide and 11" High

AK's Price \$399.99






Visit our website to see a larger selection of consoles, seat mounts, trolling motor mounts etc. www.akmccallum.com

Side and Center Consoles

Lowe Steering Side Console

This console, manufactured by Lowe, will fit most aluminum boats. It is 24" wide and the height is adjustable from 21" to 32". An aluminum bracket is also included for mounting an outboard motor control box. This console is rugged and very functional. The 24" piece of aluminum provided can be cut and mounted to ribs so the adjustable leg can anchor to it.



A.K.'s Price **\$239.99** Windshield for Lowe Console \$99.99

Lowe Center Console

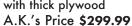
This is the perfect center console for aluminum boats up to 17 feet. It is 19" wide and 13" deep. 30" High

A.K.'s Price **\$239.99**



Alumacraft Side Console

Fits most Alumacraft and many other boats. It has an adjustable leg for height adjustment, control box mount, bars to go between ribs and mounting fasteners. Face of console is backed with thick plywood



Windshield for Alumacraft Console \$89.99

Alumacraft Center Console

This is the perfect center console for aluminum boats over 14 feet. The front box can be used as dry storage or turned into a live-well. It is 30" high, 33" in length, 19" wide, and the seat height is 15."

A.K.'s Price **\$599.99**

Windshield **\$99.99** Grab Rail **\$149.99**

Sea Ark Alaskan Console

Designed for stand up steering. Takes up very little room. 40" High, 18" wide, and 12" Deep.

A.K.'s Price **\$399.99**

Windshield Grab Rail Not Available













Alweld Center Console

32" High 22" Wide 17" Deep

A.K.'s Price \$299.99 Windshield \$119.99 Grab Rail \$249.99





Sea Ark Flat Top Center Console

This is the perfect center console for aluminum boats over 17 feet. It is 38" high, 24" wide and 19" deep.

A.K.'s Price \$539.99

(Console Features Storage Tray Underneath)

Windshield **\$129.99** Grab Rail \$179.99

Visit our website to see a larger selection of consoles, seat mounts, trolling motor mounts etc. www.akmccallum.com

Trolling Motor and Seat Mounts

Alumacraft Trolling Motor Mount

An Easy to install trolling motor mount to fit Alumacraft Jon boats and may fit other brand boats. 3 Sizes in stock.

(#1) Fits 1036, 1236, 1436 LT. WT. - 15" Long, 4 1/16" High (#2) Fits 1436, 1442, 1542 - 22 1/2" Long, 4 1/8" High (#3) Fits 1448, 1648 - 24" Long, 5 5/8" High

A.K.'s Price **\$42.99 ea.**





Trolling Motor Mounts

(For Lowe/Roughneck Jon Boats)

These aluminum jon boat trolling motor mounts are manufactured by Lowe/Roughneck to make mounting a foot control motor quick and simple. Height is adjustable.


(#1) Flatbottom (#2) Sharper V (#3) Mod-V (pictured) Flatbottom mount installed with motor. (For dimensions on mounts, go to our website.) A.K.'s price \$59.99



Alumacraft Jon Boat Seat Clamp

(Shown with optional swivel.) Available in 13", 16" or 19" widths. Fits seats only with lip or overhang.

Seat mount **\$37.99** \$9.99 Swivel



Lowe Seat Mount

This is the seat mount we highly recommend for mounting seats in your jon boat. It is available in five sizes (12", 14", 16", 18", 20" and 22") for different width seats. The mount slides down over the bench seat and is screwed into both sides in several places. The swivel seat is installed on the mount before it is attached to the bench seat. These mounts are three inches higher than the bench seat and will not pull out.



A.K.'s Price \$32.99 ea.

Boater Sports Sure-Mount Seat Bracket

All aluminum, durable, lightweight construction

Part#BS70 **\$28.99** 15" Long Kit Part# BS71 **\$27.99** 33" rail only Part#BS73 \$39.99 33" Long Kit Part# BS72 \$16.99 Slide Bracket



Aluminum Reinforcement Plate

Part#AK4 **\$19.99** 11" W x11" L 2" Lip Part# AK3 **\$27.99** 12" W x 14" L 2" Lip Part#AK2 **\$29.99** 12" W x 17" L 2" Lip



Alweld Seat Base



Round Cast Aluminum Base

A.K.'s price \$29.99

Magic Seat Mount



Part#MSM Seat Mount Seat Swivel shown (\$9.99)

A.K.'s price \$29.99

Aluminum Reinforcement Plate



Part#AK5 12"x 12" plate \$15.99 Alweld base Shown A.K.'s price

\$29.99

Stainless Steel Base \$34.99

3 Sizes 7"x7" 6"x8"

4"x8"

Aluminum Pedestal Pole

11" All Lengths 13" \$16.99 16"



Seat Spider \$13.99

Stainless Seat Spider \$34.99



Boat Seats

CHECK OUR WEBSITE TO SEE OUR FULL SELECTION OF SEATS. WE HAVE LARGE SHIPMENTS OF SEATS ARRIVING OFTEN AND OUR SELECTION CHANGES.





Used as factory seat

in older G3 & Lowe Roughneck boats Condura

Tempress Model # 45623 Shadow Grass Vinyl Camo

A.K.'s price \$99.99



A sharp looking seat with a black insert. Used by many builders on their 2013 & 2014 boats.

A.K.'s price \$129.99



popular seats from Tempress.



Trailer Accessories

Bearing Buddy II

This is the original bearing protector that ends the mess of repacking bearings. It also keeps water out of hubs and makes boat trailer wheels safely submersible.

Model 1980 1" (Fits outer bearing L44643) or 1 1/16" (L44649) (Fits 95% of Boat Trailers) Features Blue Ring to control filling and includes bras

Other sizes available Retail \$31.99 A.K.'s price \$31.99

Prevents trailer wheel bearing failure



Bearing Buddy Bra

This plastic cover keeps grease off trailer wheels when bearings are overpacked with grease. They are available in 3/4" and 1" sizes.

Retail \$3.99

A.K.'s price \$3.49



Tie Down Straps

These easy to use straps are a must for safe trailering of your boat. These two inch wide straps will keep your boat secure. 8'-10' \$12.99 12'-13' \$13.99 14'-16' \$14.99



Galvanized Rim

Tongue Jacks

We carry one model of back-saving tongue jacks. The Fulton Eclipse is a new economy model swing-away jack with a corrosion resistant zinc finish. It is rated at 1000 lb. capacity, has up to 25" of lift, fits trailer tongues up to 3"x5" and comes with a 6" reinforced poly wheel.



Spare Tire AssembliesWe carry a complete line of bias ply spare tires to fit most any trailer. These pre-mounted

6" reinforced poly wheel.

AK's Price \$34.99

Spare Tire Assemblies

L	assemblies are read	y to an and are price	d very reasonably. Don't be lett stranded w	hile		3	
l		nard-to-find spares. Be		ST 175/80D13	(B78X13C)	5 Lug	\$109.99
l		Painted Rim	Galvanized Rim	ST185/80D13	(C78X13C	5 Lug	\$124.99
	4.80x8B	\$36.99	\$41.99	ST205/75D14	(F78X14C	5Lug	\$134.99
	5.70x8B	\$49.99	\$54.99	ST215/75D14	(G78x14C)	5 Lug	\$139.99
	20.5x8x10B 4.80x12B	\$93.99 \$66.99	\$99.99 \$71.99	ST205/75D15	(F78×15C)	5 Lug	\$164.99
	5.30x12B	\$78.99	\$78.99	ST225/75D15	(H78×15C)	5 Lug	\$169.99

Radial Tire Assemblies

	Lug Pattern	Galvanized Rim
ST 175 / 80R 13C	5 Lug	\$134.99
ST205/75R14C	5 Lug	\$156.99
ST215/75R14C	5 Lug	\$166.99
ST205/75R15C	5 Lug	\$176.99



Lua Pattern

*Other Sizes in Stock



86170

86164

TIE DOWN BUNK SLICKS

Bolts directly on to carpeted bunk boards. Fits 2'x6' or 2'x4' standard bunk boards. Slide on or off with less effort. Easy to install.



1-3/4"x17" (8 pieces) 3"x16" (10 pieces) \$36.99 pack

TIE DOWN MODULAR BUNK GLIDE-ON'S

Self centering bunk glide-on's w/interlocking modular sections. Designed to fit various bunk board lengths. Ideal for painted, fiberglass or aluminum boats. Fits 2x6x8 foot standard bunk boards. Kits includes: 4 ea. 3' sections, 4 ea. 1' sections and mounting hardware. Easy to install.



\$64.99 pack



Roller Style Boat Guide On

Makes boat loading easier. Heavy-duty galvanized steel construction with non-marking 9" rubber roller and end caps already assembled. Height approximately 20" with side adjustment out to 13". Sold in pairs. Extra solid mounting for up to $4 \cdot 1/4$ " trailer frames included. Posts are pre-punched to accept P/N 27630A for raised mounting of taillights.

AK's price \$109.99 pr.



Post Style Boat Guide On

Easy to see when backing & centering boat on trailer. Galvanized steel guide-on posts are covered with high quality PVC tube to protect boat. Sold in pairs. Hardware for up to 4-1/4" trailer frames included.

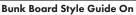
40" H adj. out to 13" \$84.99 pr. 60" H adj. out to 19" \$104.99 pr.



Short Bunk Guide On

Same solid construction as Shipshape's large model, these short bunk guideons are just right for positioning any boat trailer. Bunk is 24" long, covered with deluxe marine carpet, and will adjust to angle of your boat. Posts and mounting brackets are galvanized for rust protection. Height of 21" with side adjustment out to 13" from frame. Mount on top of frame for extra height. Sold in pairs. Hardware for up to4-1/4" frames included. Posts are prepunched to accept P/N 27603A light brackets for raised mounting of taillights.

AK's price **\$109.99 pr.**



Carpeted bunkboards cradle boat and provide proper center loading even in wind or side current conditions. Boards tilt to hug hull. Posts of 1-1/2" steel tubing and all ounting brackets are galvanized for rust protection. Marine grade 2" x 4" x 5 ft. boards covered with high grade marine carpet Distance between upright post can be adjusted to fit trailer. Height 21", with side



adjustment out to 13". Can be mounted on top of frame for extra height. Sold in pairs. Hardware for upto 4-1/4" frame included. Posts are pre-punched to accept P/N 27630A light brackets for raised mounting of taillights. Sold in pairs.

AK's price \$149.99 pr.

Lowrance® HOOK-3X

The Lowrance HOOK-3x is a fishfinder that offers proven features at a great value without compromising the quality anglers have come to expect from Lowrance

- LED-backlit 3-inch color display with detailed 320 x 240 resolution that's easy to see in full sunlight and from wide viewing angles Broadband Sounder detail easily identifies fish targets, bottom contour, structure detail, bottom hardness, thermoclines and more
- Advanced Signal Processing (ASP) reduces the need to manually adjust settings to see fish, structure and bottom detail more clearly.
- Dual-frequency 83 or 200 kHz operation helps maximize the view beneath your boat
- 83 kHz sonar operation provides up to 60 degrees of conical coverage, which is ideal for displaying largest fish arches and searching large area
- 200 kHz frequency provides up to 20 degrees of conical coverage for enhanced fish-target separation and lure-tracking-ideal for drop-shotting techniques
- Pages button allows the user to quickly switch between 83 kHz and 200 kHz sonar frequency views





UM380 SOLARA D DSC VHF MARINE RADIO

Compact, sleek 25 Watt VHF radio w/text display to show channel names, radio menu, DSC features & GPS data. Rugged microphone features Channel 16/9 & triple watch select keys. Includes all USA, International &

Canadian channels. Meets JIS7 submersibles standards. Offers full DSC capability, including Position Send & Request. Features Orange backlit LCD & keys w/LCD contrast control, NMEA input/output, memory channel scan, large full dot matrix display, NOAA Emergency Weather Alert (including S.A.M.E.). Receiver spec.: Sensitivity 0.27 uV; Rejection: 70 dB.

Mfg.# UM385 Color White

Mfg.# UM385BK Color Black or White

A.K.'s Price **\$119.99**



Clearer, Wider, Brighter, Faster. >>





\$199.00 Helix 5 Sonar Helix 5 Sonar GPS \$299.00

Helix 5 DI GPS Helix 5 SI GPS

MINBIRD.

\$349.00 \$499.00

Also available Helix 7,9,10,12 Call For Pricing

Boat Cushions

These soft, long-lasting cushions make a welcome addition to any boat. They serve as a Coast Guard approved throwable device on boats over 16ft. They are available in green, red, white, blue and camouflage.



Compare at \$14.99 A.K.'s price \$11.99

Fire Extinguishers

This compact fire extinguisher comes complete with pressure gauge and mounting bracket. It is Coast Guard approved.



Compare at \$29.99

A.K.'s price **\$24.99**

AK1 Life Jacket

This Type II foam filled life jacket is Coast Guard approved. There is one universal adult size and two children's sizes (under 50 lbs. and 50-90 lbs.)



Compare at \$10.99 A.K.'s price **\$8.99**

Adult and Youth Universal Sport Vests

- · Great for the active sportsman looking for style, comfort,
- · Roomy pockets to keep fishing necessities close at hand
- · Lightweight, durable foam contours to your body and won't hinder your mobility
- · D-ring attachment

COLOR	SIZE	CHEST
SPRUCE	ADULT UNIVERSAL	30-52"
SPRUCE	ADULT L/3XL	40-60"





ORION Hand Held Red Signal Flares Meets Coast Guard regulations for all boats for day and night use. These signals are the most economical way to comply with new Coast Guard regulations which require three pyrotechnic signals. Reusable Clamshell Package with handle and locking tabs. Average candlepower: 700 Average burn time: Nearly 3 min. each (8 min. 54 seconds total)

A.K.'s price \$28.99



SAFE & SOUND SIGNAL

HORNS

Meets USCG requirements for recommended boat lengths. Non-flammable for maximum user safety. Contains no CFCS. Deeper sound. Faster alert time.

8 oz. CANISTER

A.K.'s Price **\$16.99**



Trolling Motor Plugs and Sockets

This combination makes a neat and simple way to wire a 12 volt trolling motor. (Features 8 gauge wire)



Boat side socket \$13.99 Motor side plug \$12.99

High Quality Optronics LED Light Bars

For Marine Use Mounting Brackets I ncluded.



5000 Lumens 13" long \$69.99

7500 Lumens 22" long \$99.99

Deluxe Jon Boat Running Light Kit

This is the running light kit that works best with jon boats. It comes complete with stowaway plug-in bow and stern lights, 25 feet of wire, and a three-way switch. The lights may be stowed away when not in use, with a flush-mounted plug remaining mounted. For a dependable lighting system, this is the way to go.

AK's price **\$99.99**



Jon Boat Bilge Pump Kit

This kit contains everything needed to install a bilge pump in your jon boat. Included is a 500 G.P.H. bilge pump, bilge hose, switch, electrical connectors, wire and an over-the-transom output tube.





SeaSense® Bilge Pumps

The SeaSense® submersible bilge pumps are tough enough for any bilge. The 600 GPH and 800 GPH use 3/4" hose and the 1100 GPH uses 1-1/8" hose. Meets ABYC specification H-22.

Description

600 GPH—\$15.99 • 800 GPH—\$22.99 • 1100 GPH—\$26.99

- Quick Release Strainer Base for Easy Cleaning
- · Stainless Steel Shaft & Mounting Screws
- 30" Tinned Marine Grade Wire Leads
- Universal Mounting Hole Positions
- Impact Resistant ABS Housing
- Certified Flow Rates
- Ignition Protected



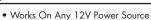
Attwood Sahara Automatic Bilge Pump

This is a 500 gallon per hour pump that can be wired to turn on automatically. It works great when your boat is left in the water overnight, for example. The S-500 has plenty of pumping power for most jobs. Sized for boats up to approx. 17 ft. It requires a three-way switch and a 3/4" hose.

500GPH **\$54.99**

750GPH **\$79.99**

1100GPH **\$89.99**



- Impact Resistant ABS Housing • 30" Marine Grade Tinned Wire
- Telescopes Up To 13-1/4"



SeaSense® Fisherman's Live Bait Aerator

The most versatile aerator pump on the market! For coolers, buckets and livewells. Salt or fresh water. Super strong suction cups. No drilling, no screws. Completely portable. Adjustable spray control and telescopic nozzle height keep bait alive longer.

AK's price **\$23.99**

SeaSense® LED Switch Panel

Complete with push-button reset breakers, toggle switches, LED indicator lights and marine grade tinned wire. Panel rating: 12V, 40 amp total. Individual circuit 10 amps. Stainless mounting hardware included. Corrosion-free aluminum panel.

MASTER TOOL

Description

4 Gang LED Switch Panel—\$36.99 • 6 Gang LED Switch Panel—\$48.99





ivewell Tanks

livewell tanks from Moeller Marine.

Roto-Molded Construction • Ruled Cutting Board • With Mounting Inserts and Drain Plug

		0	0
Part #	Capacity	Dimensions in Inches	A.K.'s Price
48280-W	23 gallons	18"H x 20"D	\$109.99
42281-W	29 gallons	17"H x 23"D	\$119.99
42283-W	49 gallons	18"H x 29"D	\$149.99





Solid Brass latch lock for trailer coupler. The coupler cannot be opened or closed when the lock is in place. 3/4" diameter

A.K.'s price **\$10.99**





Portable plastic tanks

\$49.99

\$54.99

\$89.99

AK's stocks Moeller portable fuel tanks considered to be the best after market tanks available.



Factory Yamaha, Tohatsu, and Johnson fuel lines. (don't waste time and money buying after market hoses & fittings which leak and are not safe.

Yamaha Tohatsu \$74.99 Johnson/Evinrude \$69.99



Moeller Screw in fuel tank Fitting

\$7.99 and up



Battery Boxes

12 gal. **\$109.99**

with gauges

3 gal.

6 gal.

9 gal.

These rugged polypropylene boxes protect your battery. Black in color, they come complete with a tie down strap and mounting hardware. Three sizes are available

Fits 24 Series \$9.99 Fits 27/31 Series \$9.99



Dyer Number/Letter Kit

This kit contains four of each number and letter. The letters are three inches high and meet all N.C. regulations. They are easy to apply and last for years. They are available in red, black, white and blue.

A.K.'s price **\$8.99**



Hardline Hourmeter

2 or 4 stroke outboards

Easy to install under the cowling by wrapping around spark plug wire. Lets you know when your outboard needs servicing.

Compare @ \$39.99 AK's Price **\$26.99**



Caviness ABS Paddle

This paddle has a wide, extra tough ABS blade and a strong aluminum shaft. Lengths available:

4', 4'6", 5', 5'6"



Aluminum Oar

Really lasts and out performs wood! Advanced blade design is molded to provide maximum power and minimum slippage for efficiency 1 1/4" shaft diameter.

- Lightweight And Durable
- Will Not Warp
- Corrosion Resistant Aluminum Shaft
- High Impact, Cupped, Molded Blade





Description 6' Oar-9.80

A.K.'s price \$21.99 7' Oar—11.18 A.K.'s price \$24.99

Model 008660 008670

X-I Kayak Paddle

This ever popular SeaSense original is the best paddle for use with our Creek boats.

- Two Piece Aluminum construction
- Lightweight, Black Molded Plastic Blades
- Adjustable Drip Guards/Foam Rubber Grips
- Excellent for use with our Creek Boats.







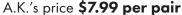
Kayak 96"

AK's price **\$22.99** AK's price **\$25.99**

Oarhorns

Our oarhorns by Attwood are the most popular brand we sell. Their 1/2'' shaft fits most jon boats.





Driftmaster Rodholders — Holds Rod Securely, Quickest Release Made!

- -Fully Adjustable Side-to-Side
- -Solid Steel Construction
- -Easily Removed For Storage
- -Plated Steel Sterns
- -Heavy Duty Plastic Coating
- -Stainless Stem And Wingnut

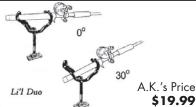




Fight The Fish... Not The Rod Holder!

Driftmaster's one step release sets the hoook and frees the rod in one easy motion. That means fewer missed strikes!





US Patent No. 6,487,813 Li'l Pro Series Everything you need in a rodholder. Adjustable rodholders only give you two effective Just the right size for panfish but tough fishing positions and they can break, sending your expensive equipment to the bottom of the lake. The Duo and Li'l duo give you the most effective rod angles and it will not break...ever! Holds rod tip at 0° with handle in top loop of 30° when handle is in enough to handle a "big un." All Li'l Pro series holders have 3/8" diameter stems and fit only Li'l Pro series bases. bottom loop. Comes standard with stainless steel stem & wingnut.

Pro Series

Li'l Pro

Pro-

Holds

rod tip

in hori-

zontal

The choice among saltwater and freshwater anglers. Built wider to hold larger rod handles. All Pro series holders have 1/2" diameter stems and fit only Pro

series bases.



Rod Rester

- Avoid tangled lines and
- broken tips Secure rod in vertical position Attaches to any Pro or Li'l

Pro stem A.K.'s Price **\$12.99**



Lantern Holder

Holds lantern over

A.K.'s Price **\$26.99**



A.K.'s Price \$19.99

T-Bar adjust left to right and locks in place

Rodholders adjust vertically and left to right

Includes: 200-B, 7/8" Round T-Bar with 10" locking stem, 214-B bases (rod holders optional)

Li'l Troller Hold rod at 45° trolling angle. A closed rear loop grips rod handle securely when experiencing slack line or rough water.



A.K.'s Price \$19.99

Two rod system **\$47.99**

Four rod system \$64.99

A.K.'s Price **\$13.99** Driftmaster Bases -

Flat

Base

position for fishing straight down. Li'l Pro-5° angle keeps long pole tips

- A Base For Every Mounting Situation

holder.

Machined From Solid Aluminum (Except —Remain Attached To Boat While Holders —No Sharp Edges To Fray Lines For SSRB-0 & SSRB-1) Are Easily Removed

-Stainless Hardware Included With Clamp Bases Only. Sold Separately For Other Bases



out of the water.

flat surface. Mounts with three 1/4" dia. screws

Li'l Pro—Fits 1" or wider flat surface. Ideal for pon-toon rails. Mounts with two 3/16" bolts. A.K.'s Price **\$5.99** A.K.'s Price **\$5.99**



Li'l Pro-Fits any size round rail or curved surface. Mounts with two A.K.'s Price \$5.99



Li'l Pro-Fits up to 1/4" Square Rails A.K.'s Price **\$7.99**



Li'l Pro—Base surface is only 3/16" above mount-ing surface for a low pro-file look. Mounts with two A.K.'s Price **\$7.99**



where vertical holes can't drilled. Can be bent in v or difficult mounting ang Mounts with two 1/4" scre

r bolts. A.K.'s Price **\$5.99**

Round Rail

Clamp Base

Li'l Pro-Rod can be adjust ed to any angle by turning base on rail then tightening clamp wing nut.

A.K.'s Price \$7.99

Universal Clamp Base

Li'l Pro-Clamps to docks, war eagle and jon boat gunnels and round rails. A.K.'s Price \$12.99




\$5.99_{eq.} \$8.99_{ea.} (White) (Black)



\$13.99





*Pliers & Knives

A.K.'s Price \$22.99

Fold-up Rigid Ring Drink Holder

This drink holder works great on most jon boats and many other boats. It holds 12-ounce cans and glasses and folds up when not in use. Available in black or white.

AK's Price **\$5.99**





Color Order

White 07-102-W Black 07-101-B Olive 07-107-0 Red 07-108-R

Rod Holder

This is a 1-piece flush mount heavy-duty plastic rod holder. A 1-5/8 ID \times 9-1/2"H. 3-1/2" \times 4-1/4" flange diameter.

A.K.'s price **\$5.99**

A.K.'s price **\$5.99**



WHITECAP INDUSTRIES, INC.

Rod Holder

This is a 1-piece flush mount stamped stainless steel rod holder with full black rubber liner and cap. Mounting gasket included..

A.K.'s Price **\$28.99**

Nylon Cleats

These hard nylon cleats are very strong. They have a black etched finish and will not rust. They have two pre-drilled holes for mounting and they work very well on jon boats. Three sizes are available.

4 1/4" **\$1.99**

6" \$2.99

8" **\$5.99**

10" \$8.99



Super Hooker Anchor

This anchor features strong wide flukes that penetrate quickly and firmly. It is preferred by many coastal fishermen.

\$19.99	4 lb.	#4
\$29.99	9 lb.	#8
\$46.99	14 lb.	#13
\$52.99	17 lb.	#18
\$67.99	25 lb.	#22



Economy Hooker Anchor

This anchor has excellent holding power in sandy bottoms. It features a slip ring design to ease retrieving when fouled.

5 lb.	\$12.99
7 lb.	\$15.99
10 lb.	\$20.99
13 lb.	\$27.99
15 lb.	\$31.99



Navy Anchor

A good holding cast iron anchor.

Ideal for rivers and lakes with gravel or stone bottoms.

Painted		Black rubber coat	ed
5 lb.	\$8.99	10 lb.	\$20.99
10 lb.	\$15.99	15 lb.	\$26.99
15 lb.	\$21.99	20 lb.	\$27.99
20 lb.	\$33.99	28 lb.	\$49.99



Mushroom Anchor

Ideal for anchoring in low wind and low current conditions. Heavy rubber coating.

Rubber coated

Rubber coated

8 lb. 15 lb. 20 lb. 10 lb.



Three-Strand Twisted Nylon Anchor Line with Factory Spliced Eve with Galv. Thimble



:	A.K.'s Price
3/8" × 50'	\$13.99
3/8" x 100'	\$22.99
3/8" x 150'	\$31.99
1/2" x 100'	\$41.99
$1/2" \times 150"$	\$61.00

Solid Braid Nylon Anchor Line with **Metal Snap**

(Perfect for smaller



A.K.'s Price 3/16" x 75' \$7.99

River Anchor

Especially designed for river and mud bottom lakes. Great for Pontoon or bass boats. Heavy rubber coating.

12 lb.	\$21.99
15 lb.	\$27.99
20 lb.	\$36.99
00 11	

30 lb. \$49.99



Folding Grapnel Anchor

This unique fold-up anchor is great for small boats. It has good holding power and takes up little room.

\$7.99 1.5 lb. For Boats up to 10' A.K.'s price 3 lb. For Boats up to 12' \$10.99 5 lb. For Boats up to 14' \$16.99



Plush Marine Carpet (For Pontoons and other boats)

This is original factory carpet used in many new boats.

Colors available: red, blue, gray, black and beige

A.K.'s price \$8.00 per running foot (carpet is 6 feet wide)

> \$10.00 per running foot (carpet is 8 feet wide) for pontoons (8 1/2 foot also available in stock)



3-M Non Skid Tape

1" — 75¢ Ft.

2" - \$1.50 Ft.

4" - \$2.50 Ft.

6" - \$5.00 Ft.



Bunk Carpet

12" Wide \$1.50 per ft. 18" Wide \$2.50 per ft.





Clear Coat Waterproof Contact Cement

This cement has proven to be a lasting and easy to use product for installation of carpet.

A.K.'s price \$12.99 per quart \$33.99 per gallon

Travaco Marine-Tex Repair Kit

Made from epoxy resins and reinforced with high strength fillers, then further processed with a series of other plastic materials. Bonds to metal plastics, hard and soft wood, plywood, etc. Hardens to tensile strength of 10,000 lbs. per sq inch.

Non-magnetic, non-rusting and non-corrosive. Kits contain catalyst and instructions.



Grey **2 oz.** A.K.'s price \$13.99

\$38.99 14 oz. \$13.99 White 2 oz.

14 oz. \$38.99

BIGGER - BETTER - FASTER!

Mossy Oak Shadow Grass® Camouflage Stencils - Plus Paint!

New from Styx River® & **Reelfoot Custom Camo®: Licensed Camouflage Stencil** Kits!

Contents:

- 4 12 oz. cans of Krylon® Spray Paint (2 Black, 1 Med. Brown, 1 Sand Dune) • 1 Grass Stencil 20 1/2" x 30"
- 1 Bark Stencil 15" x 30"
- 1 Large Spot Stencil 81" x 30"











Now you too can produce a high quality camouflage paint job in your own back yard! Stencils are laser-cut for incredible detail and are the same as those used by manufacturers who paint Mossy Oak® Brand Camo on your favorite hunting equipment. Hidin' Rides with Mossy Oak has never been easier! Camo your vehicle, ATV, duck boat, tree stands, gun, bow, trailer and more. Stencils are constructed of Mylar plastic making them solvent resistant and durable for years of dependable use. Stencil kits contain extra large 30" stencils, detailed instructions, and the paint needed to complete small projects (50-70 sq. ft.) or start large ones!



(Boat shown) Alumacraft 1436 required approx. 8 cans of spray paint.

Camo Patterns in Stock A.K.'s Price Mossy Oak Break Up...... \$109.99 kit Mossy Oak Shadow Grass \$109.99 kit Advantage Max 4......\$109.99 kit

Styx River Camouflage Paint

x River Camouflage Paint is formulated to give you a flat, durable, nonreflective finish that is rust inhibitive, water resistant, and perfect for reproduc-ing today's licensed camouflage patterns. The color selection is designed to let you blend with natural settings, breaking up outlines and shapes, using Styx River's licensed pattern stencil kits.

- Extremely durable on multi-surfaces
- Color formulated to reproduce today's licensed patterns
- Designed to create life-like results when blending colors together
- Fast drying under normal conditions

A.K.'s Price **\$24.99** per qt.



11 oz. Spray Can A.K.'s price **\$7.99**

Boat Covers and Bimini Tops

Boat Covers

We offer a heavy duty line of boat covers for most jon boat and aluminum bass boats and aluminum center console and any bay boats. We offer two different materials all made in the USA

*Best for trailering - Performance Poly Guard covers are made of 8oz. 100% marine grade polyester with durable and highest tear strength. This cover is water repellent and breathable along with resistance to fading. The color is beige and offers a 5 year warranty.

*Best for storage - Sundura covers are made of 7 oz. marine grade polyester. Offers superior UV ray protection against fading, mildew, tearing and overall wear. Along with being water repellent and breathable the color is Khaki and other colors can be special ordered and offers a 7 year warranty

Open Jon Boat Covers

Open Jon Bodi Covers				
Model	Centerline Length	Beam Width	Poly Guard	Sundura
OJ-12	12′ 6″	58"	\$139.99	\$1 <i>7</i> 9.99
OJ-14	14′ 6″	60"	\$154.99	\$189.99
OJ-14W	14′ 6″	72"	\$164.99	\$204.99
OJ-16	16′ 6″	72"	\$174.99	\$219.99
OJ-16XW	16′ 6″	80″	\$184.99	\$229.99
OJ-1 <i>7</i>	1 <i>7'</i> 6"	80″	\$189.99	\$234.99
OJ-18	18′ 6″	84"	\$199.99	\$244.99
Alun	ninum Jon Style Bass I	Boat and Cent	er Console Boat (Covers
Model	Centerline Length	Beam Width	Poly Guard	Sundura
JON-14	14′ 6″	68"	\$164.99	\$199.99
JON-15	15′ 6″	70"	\$184.99	\$299.99
JON-16	16′ 6″	72"	\$189.99	\$234.99
JON-16XW	16′ 6″	84"	\$199.99	\$239.99
JON-17	1 <i>7'</i> 6"	74"	\$209.99	\$259.99
NCCB-16	16′ 6″	67"	\$219.99	\$274.99
JON-17CC	1 <i>7'</i> 6"	86"	\$259.99	\$314.99
NCCB-17	1 <i>7'</i> 6"	77"	\$214.99	\$269.99
JON-18	18′ 6″	82"	\$249.99	\$269.99
JON-18CC	18′ 6″	90″	\$264.99	\$329.99
JON-19CC	186′ 6″	90″	\$264.99	\$234.99
Aluminum Mod Vee Jon Boat Extra Wide Series Cover for High Center Consoles				
Model	Centerline Length	Beam Width	Poly Guard	Sundura
JON-CCXW-18	18′ 6″	100″	\$254.99	\$319.99
JON-CCXW-19	19′ 6″	100″	\$264.99	\$329.99
JON-CCXW-20	20′ 6″	100″	\$269.99	\$339.99
JON-CCXW-21	21′ 6″	100"	\$279.99	\$349.99
JON-20 XW-OB	20′ 6″	94"	\$269.99	\$339.99

Deluxe Bimini Top

These deluxe folding tops are the perfect refuge from a blazing summer sun. Made of heavy-duty white 14 oz. marine vinyl with denim backing that features an all weather finish. They come complete with tubing, straps, and hardware. They do an excellent job on jon boats. The tops have three bows and are 54" and 60" high and offer 6 feet of coverage. These tops are available in five sizes to fit most boats (measure the beam to determine the size). The color of the top is white and includes the boot.

• 54" to 60" **\$289.99** • 61" to 66" **\$289.99** • 73" to 78" **\$299.99** • 79" to 84" **\$309.99**

• 67" to 72" **\$299.99**

Economy Bimini Top

This two bow economy top is made of 11 oz. gray duck canvas. It is 42" high and provides 5' 6" of coverage. This does not include the boot.

• 53" to 62" \$199.99 • 63" to 73" \$199.99

Sunbrella Bimini Tops

This is the perfect top for most aluminum or fiberglass center console boats. Constructed of 9.25oz Sunbrella 100% woven acrylic, this cover resists water, mildew, rot, sun and fading. Aluminum framing with all mounting hardware, these tops include the boot, and the colors available are toast, pacific blue, or burgundy. These covers fit Xpress, Carolina Skiff, etc. and Roughneck, Sea Ark, Alumacraft, etc.

• 67" to 72" \$399.99 • 79" to 84" \$419.99

• 73" to 78" \$409.99 • 91" to 96" \$439.99

• 85" to 90" **\$419.99**

Available in 46", 54", 60" Height

Extra long Sunbrella tops

This top provides 8ft. of coverage for more protection from the elements. 8ft. covers are \$100.00 more than 6ft. covers



Also available in camouflage with black frame \$20.00 up charge

Product Profiles



Alweld started out with an idea to build the toughest aluminum boat on the mar-1 ket, with their guiding principle. Never allow the compromise of quality for quantity. Alweld is family owned and now in it's second generation of lead-f ership. That guiding principle, and the original philosophy of boat building) are still there. Better than it needs tobe. In 30 years of business, we've3 been true to that principle and it's re-3 flected in the loyalty of our customers,s and the boats that they've used for^J years. When you contact the staff at Alweld Boats, you are not talking to a^j salesperson, you are talking to a family member with a devoted interest in the company and because of that, in yoursatisfaction. AK McCallum Co. began1 selling Alweld boats in 2010. This line/ quickly rose to become one of our top) selling boats due to the quality work-, manship, tough durability, and very reasonable pricing. Alweld expanded their line to introduce the marsh series.s which has become the best value that we have found. The marsh boats feature all-welded hulls with spray-in lin-3 ers, and aluminum flooring. They are wired from bow to stern for a trolling^r motor and includes a welded on troll-3 ing motor mount. The running lights and some storage are standard and the hulls come as flat or modified vees. AK McCallum Co. offers over 50 differ-t ent models from 16 to 18 foot with tiller steer, side or center console models to choose from. Please compare Alwelds before you purchase a Jon boat.



Creek Boat is a privately owned company whose talented owner builds his boats with pride. Creek Boat has been in the boat building business since 1983 and builds one and two man Roto Molded fishing boats. These boats are designed to be used with foot pedal steering along with electric trolling motors. Especially popular with sportsmen who frequent swamps while hunting and fishing, these versatile boats also work great in ponds and creeks for panfishing.

A.K. McCallum Co. has proudly sold Creeks Boats since 1985.

www.creekboats.com



Family owned and operated, Xpress Boats has been building quality aluminum boats in Arkansas since 1966. Starting out in a little schoolhouse in Friendship, Arkansas, Xpress Boats built the first all welded all aluminum boat. Xpress Boats discovered an untapped market in the boating industry and began to make a name for itself.

It was in the late 80's when Xpress Boats transformed the aluminum boat with the creation of the Hyper-Lift® Hull. The first of its kind, this padded hull raised the bar on the performance, durability and style of the aluminum boat. This was truly a defining moment for Xpress Boats. Now boaters had the durability and strength of aluminum with the performance and style that had only been found on a fiberglass boat.

Through the years Xpress experienced tremendous growth, and in 2000 moved its headquarters to Hot Springs, Arkansas. Today, Xpress offers more choices and more value with the expanded Hyper-Lift® Series and the price friendly Super Value Series, Silver Series and Xplorer Series.

www.xpressboats.com



Alumacraft Boat Co. has been in business since 1946. Alumacraft riveted boats generally give the consumer more features for the money than other brands, such as heavier gauge of aluminum, higher sides, etc. They maintain an excellent reputation for having a higher quality boat at a reasonable price. They also hold up to rigorous demands over the years, especially the 10' through 16' riveted models.

We consider Alumacraft welded hulls to be some of the strongest built in the industry. Their heavy-duty rib structure needs to be considered when you are dealing with carrying heavy loads.

One of the best sellers over the years is model 1236. This is a 12ft. boat with a 36" bottom and a 55" beam. Another popular boat with Flounder giggers is the double wide 16 ft. with an open interior and large forward deck.

A.K. McCallum Co. has been selling Alumacraft Boats since 1980 and has continued to be one of their largest Jon Boat Dealers every year. We are proud of our association with Alumacraft Boat Co.

www.alumacraft.com



Sea Ark Boat Co. has been operating and building boats under the Sea Ark name since 1993. Sea Ark was previously known as the Monark Boat Co., a privately owned company.

Sea Ark boats are recognized mainly for their super jon boat series. Their 20' and 24' jons with the 95" beam, 72" bottom width are extremely popular for recreational and commercial use. Duck hunters, striper fishermen, and hunting/fishing guides love these boats.

Sea Ark boats can be ordered with various options to meet nearly every demand. Ordering and delivery time on Sea Ark is lengthy (sometimes up to 90 days) so you need to place your order before the season arrives.

A.K McCallum Co. was one of the first Sea Ark dealers and has been one of their top dealers annually. We're proud to offer Sea Ark boats in our line-up each year.

www.seaark.com



Tohatsu has been building outboard motors since 1956 and has gained world-wide reputation in over 30 countries for their reliablity. You may also recognize outboards marketed by Tohatsu in the name of Nissan Outboards

Originally designed for Japanese commercial fishermen, Tohatsu Outboards have been put to the ultimate test for decades-harsh ocean conditions and hours of running time. Tohatsu was brought to our attention by demands for this motor from NC Coastal Fishermen, another pretty tough group of fishermen. An interesting note to Tahatsu's toughness, is that their 2.5 HP still holds the world record as the smallest outboard ever to cross the Atlantic Ocean

Tohatsu builds four-stroke and the TLDI (two-stroke, low pressure, fuel injection system) motors. In 2014, Tohatsu introduced the four-stroke 40 and 50 horsepower motors. Since adding Tohatsu to our line-up, Tohatsu Motor sales have exceeded all sales projections. In 2014, Tohatsu began offering a five-year factory warranty. This demonstrates the confidence in their reliability. AK McCallum Co. has just been named as one of the top 25 dealers in the United States. AK McCallum Co. is proud to clamp a Tohatsu Motor on your transom.



Yamaha's goal is simple: to make the most dependable and best performing outboard motors in the world. For over 40 years Yamaha has been building motors and was the top choice in over 140 countries across the globe before arriving in the United States.

Yamaha's meticulous attention to details, state of the art technology, quality control and dealer support network are some of the reasons why boaters more than ever demand Yamaha outboards as their power choice. "When you want the Best" is the slogan that Yamaha uses and makes every effort to back up.

A.K. McCallum Co. has joined forces with Yamaha and has been greatly impressed with the quality and performance with every delivery we've made. Warranty problems are virtually non-existant and our service men after attending Yamaha Technical Training Schools intend on keeping it that way.

A.K. McCallum Co. is proud to install Yamaha motors on all our boats as part of an assembled package or as a replacement power source for your current boat.

www.yamaha-motor.com



In business since 1961, Lowe Boat Co. was originally owned and operated by the Lowe family. The Lowe family sold the company to Outboard Marine Corporation and today is currently owned and operated by Brunswick Marine.

Lowe Boats enjoy a very good reputation here in NC which is well deserved. Lowe's riveted hulls offer excellent quality workmanship, great performance on the water especially the modified Vee Hulls, and boaters love the live wells. With Lowe's reasonable pricing and great resale value Lowe continues to be an industry leader

Lowe Boat Co. builds a complete line of Aluminum boats featuring Pontoons, V-Hulls, Bass Boats, and Aluminum Jon Boats. We only offer their Aluminum Jon-Boat line.

Lowe's most popular boat in NC is the 14' and 16' Big Jon Series. In NC, the highest number of registered 14' Jon Boats is Lowe's 14' Big Jons. These are the boats you will see everywhere in the coastal waters of NC and the larger lakes and rivers.

A.K. McCallum Co. has sold Lowe boats since 1982.

www.lowe.com

Mileage to A.K. McCallum

Asheboro80	Goldsboro59	Morehead City 144	Whiteville70
Burlington 82	Greensboro 91	Raleigh59	Wilmington 92
Charlotte 141	Greenville 106	Rocky Mount 95	Wilson
Danville 126	High Point 100	Roxboro82	Winston-Salem 118
Durham72	Jacksonville 97	Smithfield 40	
Elizabethtown 45	Laurinburg 42	Wadesboro 95	
Florence 90	Lumberton 33	Warsaw 48	

A.K. McCallum Co. 715 Ramsey St.

1-800-682-2628 (In North Carolina only) (910) 483-6804

Rocky Mount, Goldsboro Take 1-95 South and then take exit 56, onto Hwy 301 Business. Go about 5 miles and turn right onto Hwy 24 West (Grove Street). Go to 2nd traffic light, turn right onto Ramsey Street. We will be one-half mile on the left.

Morehead City,

Take HWY 24 into Fayetteville. After Jacksonville, Warsaw crossing I-95 Business inter-section (Hardee's on left corner) remain on

HWY 24 until the third stoplight (just past Biscuit Kitchen) turn right onto Ramsey St. We are one-half mile down on the left.

Wilmington, Whiteville, Elizabethtown

Take HWY 87 into down town Fayetteville. (HWY 87 will run concurrently (become)

with the Martin Luther King, Jr. Freeway. Continue on MLK until it dead-ends on Ramsey St. (HWY 87 will exit off MLK, disregard HWY 87 Exit continue on MLK). Turn right on Ramsey St. Go under railroad overpass and we will be on the right just past stop light.

Florence, Lumberton

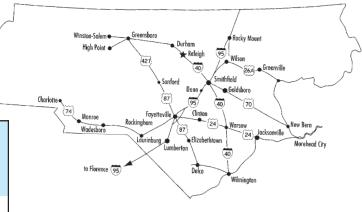
Take I-95 to Fayetteville. Fayetteville has six exits off I-95.

Go to last exit and take HWY 24 (Exit 52-B). Come into Fayetteville on HWY. 24 until you cross I-95 Business intersection. (Hardee's on left corner). Remain on HWY 24 until the third stoplight (just past Biscuit Kitchen). Turn right onto Ramsey St. We are one-half mile down on the left.

Wadesboro, Charlotte, Laurinburg

Enter Fayetteville on HWY 401. Follow 401-Business signs until you arrive at Martin Luther King, Jr.

Freeway. Turn left and get on MLK Freeway and follow 401 Business until it dead-ends onto Ramsey St. Turn right, go under railroad overpass and we will be on the right just past stop light.



Charlotte (Independence Blvd.)

Take HWY 24-27 off of Independence Blvd.Follow

HWY 24 until it intersects with HWY 87 from Sanford. Turn right, follow HWY 24 to downtown Fayetteville. HWY 24 will turn left. Go over bridge and at second stop light, turn left on to Ramsey St. We will be one-half mile down on left.

Winston-Salem, Greensboro, High Point, Burlington, Asheboro, **Danville**

Take HWY 421 to Sanford. Turn left and fol low HWY 421 to down town Lillington. Turn right onto HWY 401-S to Fayetteville.

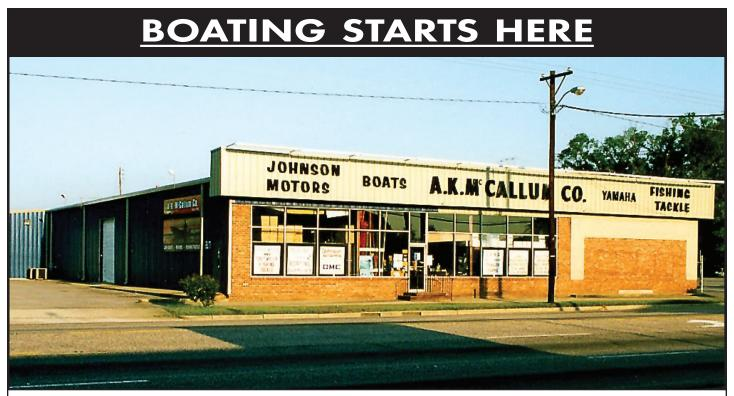
When entering Fayetteville city limits, HWY 401-S will run concurrently with Ramsey St. (401 by pass turns right-do not turn right onto 401 by pass) Follow Ramsey St. downtown until you go under railroad overpass. We will be on the right just past the stoplight (other travel option) Follow HWY 24 Charlotte-Independence Blvd. directions.

Raleigh-Durham, Roxboro

Take 401-S into downtown Fayetteville. Follow same directions as Winston-Salem customers. Coming in

from Lillington. (Other travel option) take I-40 to I-95 at Benson. Follow same directions as Rocky Mt. customers.

Using Interstate 40? Follow the directions for our Rocky Mt. customers.



A.K. McCallum Co.

Over 15,000 sq. ft. of boats, outboard motors, outboard motor parts, service department, marine supplies and fishing tackle.

A.K. McCallum Co. 715 Ramsey St. P.O. Box 589 Fayetteville, NC 28302

TO:			

8:00 am to 5:00 pm Monday thru Friday 8:00 am to 1:00 pm Saturday Call Toll Free 1-800-682-2628 www.akmccallum.com

